

Uploaded to VFC Website

~ October 2012 ~

This Document has been provided to you courtesy of Veterans-For-Change!

Feel free to pass to any veteran who might be able to use this information!

For thousands more files like this and hundreds of links to useful information, and hundreds of "Frequently Asked Questions, please go to:

Veterans-For-Change

Veterans-For-Change is a 501(c)(3) Non-Profit Corporation Tax ID #27-3820181

If Veteran's don't help Veteran's, who will?

We appreciate all donations to continue to provide information and services to Veterans and their families.

https://www.paypal.com/cgi-bin/webscr?cmd= s-xclick&hosted button id=WGT2M5UTB9A78

Note:

VFC is not liable for source information in this document, it is merely provided as a courtesy to our members.

item 19 Number	01592
Author	
Corporate Author	
Report/Article Title	Executive Summary: Ranch Hand -NAS Marine Study Comparison
Jeurnal/Book Title	
Year	0000
Month/Bay	
Caler	
Number of Images	17
Descripten Hotes	Paragraph summary accompanied by Information in list, graphic, and table form.

EXECUTIVE SUMMARY

RANCH HAND - NAS MARINE STUDY COMPARISON

The exposed Ranch Hand cohort consists of approximately 1,200 individuals and 6,000 controls, while the proposed NAS Marine Study consists of 5,900 individuals near the herbicide flight paths, on the same day of spraying and for which there are 212,100 controls. Despite the fact that the Ranch Hand study involves smaller sample sizes than the proposed Marine effort, the Ranch Hand Study is more powerful statistically. Specifically, lower exposure to herbicide and misclassification in Marine exposure groups renders the Marine Study less powerful than the Ranch Hand effort, as set out in the attached tables and graphs. In the attached materials, misclassification and decreased exposure are seen to be independent factors additively decrementing Marine Study statistical power. Even when all 21,900 Marines within the herbicide spray paths up to 28 days following the spray operations are considered exposed, the Ranch Hand Study is noted to be significantly superior.

KEY ITEMS OF CONSIDERATION MARINE STUDY RELATIVE TO RANCH HAND STUDY

- "EXPOSED" MARINES RECEIVED AN AVERAGE EXPOSURE 1/1000 THE AVERAGE DOSE RECEIVED BY RANCH HAND PERSONNEL
- MARINE EXPOSURE ALLOCATIONS BASED ON DISTANCE FROM SPRAY PATHS LEAD TO SERIOUS MISCLASSIFICATION OR BIAS
- MARINE EXPOSURE ALLOCATIONS BASED ON TIME IN A SPRAY AREA SUBSTANTIALLY
 ALTER THE SIZES OF THE STUDY AND CONTROL POPULATIONS AND LEAD TO SERIOUS
 MISCLASSIFICATION

1979 GAO REPORT

COMPARED GROUND TROOP LOCATIONS WITH HERBICIDE ORANGE MISSION

TIME - 1, 7, 14, 28 DAYS

GEOGRAPHY PROXIMITY - 0.5, 1.5, 2.5km

ASSUMED

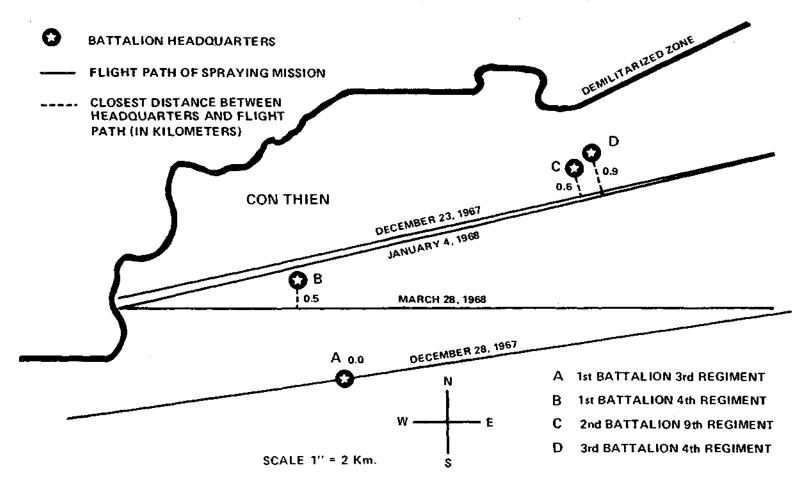
BATTALION TURNOVER RATE - 202/MONTH

ALL TROOPS LOCATED AT BATTALION HQ

DRIFT IN ALL DIRECTIONS

1979 GAO REPORT

MARINE CORPS INFANTRY BATTALIONS CLOSEST
TO HERBICIDE ORANGE SPRAYING MISSIONS
ON DAY OF SPRAYING (CON THIEN VACINITY)



CRITIQUE - 1979 GAO REPORT

- ATYPICAL SPRAYING IN DMZ
- INADEQUATE RECORDS BELOW BATTALION LEVEL
- TEN PERCENT OF TROOPS AT BATTALION HQ
- REMAINING TROOPS IN "ROVING UNITS"
- UNIT LOCATIONS ONLY FOR COMBAT ACTION
- HEAVY VEGETATION/MOUNTAIN TERRAIN MINIMIZED GROUND LEVEL EXPOSURE
- SPRAY DRIFT LIMITED AND DIRECTIONAL
- ENVIRONMENTAL FATE DISREGARDED

FATE IN AIR (HERBICIDE)

PARTICLE SIZE

<100µ 1.9%

 $100-500 \mu 76.2\%$

>500¹ 21.9%

87% IMPACT WITHIN 1 MIN

13% DRIFT/VOLATILIZE (?)

PHOTODEGRADATION

FATE ON VEGETATION (HERBICIDE)

MULTICANOPY FOREST INTERCEPTED • 94%

GROUND - LEVEL DEPOSITION $\sim 6\%$ (0.17 GAL/A = 1.4 LB AI/A)

CUTICULAR PENETRATION OCCURRED WITHIN 30 MIN

ENVIRONMENTAL FATE OF TCDD

RAPID PHOTODEGRADATION IN AIR/PLANT SURFACE

(CROSSBY, > 98% in 6 HR)

(NASH, 86% in 32 hr)

MIN TRANSLOCATION IN PLANTS

NEG. PLANT UPTAKE

SOIL: 20% PHOTODEGRADES IN 6 HR

T 1/2 WITH HERBICIDE = 1 YEAR

T 1/2 WITHOUT HERBICIDE = 3 YEARS

BIOACCUMULATION IN ANIMALS
(EGLIN AFB STUDY)

CONSIDERATION OF THE EXPOSURE ALLOCATION FOR THE MARINE POPULATION

- 14

SUBJECTIVE MEANS: PERSONAL HISTORY OF THE MARINES

PROBLEMS: BIAS FROM COMPENSATION CARROT MISIDENTIFICATION

5-14

OF SPRAYING AIRCRAFT

PROBABLE RESULTS: POSITIVE HISTORIES

RESULTING EFFECT: SUBSTANTIAL POSITIVE BIAS

CONSIDERATION OF THE EXPOSURE ALLOCATION FOR THE MARINE POPULATION

"OBJECTIVE" MEANS: HERB TAPES; GEOGRAPHIC PROXIMITY OF MARINE HQS TO SPRAY PATHS

PROBLEMS: TAPE INACCURACIES; COMBAT MANEUVERS OF MARINES FROM HQs; SHORT

ENVIRONMENTAL FATE OF TCDD; CONFOUNDING EXPOSURE TO CONTROL GROUP

VIA PERIMETER GROUND SPRAYING

PROBABLE RESULT: SUBSTANTIAL MISCLASSIFICATION OF "EXPOSED" GROUP PLUS MINOR MISCLASSIFICATION OF "UNEXPOSED" CONTROL GROUP

RESULTING EFFECT: SUBSTANTIAL DILUTION OF HEATH EFFECTS, IF PRESENT SIGNIFICANT

DILUTION OF EFFECTS IF MARINES ADDED TO RANCH HAND

POPULATION FOR STUDY

MORTALITY ANALYSIS

POWER COMPARISON OF THE RANCH HAND STUDY TO THE MARINE POPULATION CONSIDERING MISCLASSIFICATION AND RELATIVE EXPOSURE

POWER TABLE

RANCH HAND POWER 1-B	% Misclassification	MARINE STUDY POWER EXPOSURE LEVELS RELATIVE TO RANCH HAND 1/10 1/20 1/100 1/1000
.92	0	.19 .10 .06 .05
	10	.17 .10 .06 .05
	25	.14 .09 .06 .05

ASSUMPTIONS: RH STUDY POP. 1,200: 6,000 (1:5)

MARINE STUDY POP. 5,900: 212,100

NORMAL INCIDENCE OF DISEASE = 0.01

DISEASE INCIDENCE IN RH = 0.02

LINEAR DOSE - RESPONSE

MISCLASS. OF MARINE CONTROLS EXCLUDED

MORTALITY ANALYSIS POWER COMPARISON OF THE RANCH HAND STUDY TO THE MARINE POPULATION CONSIDERING MISCLASSIFICATION AND RELATIVE EXPOSURE

POWER' TABLE

RANCH HAND POWER		MARINE STUDY POWER			
1-B	% MISCLASSIFICATION	EXPOSURE LEVELS			
	·	RE	LATIVE T	O RANCH	HAND
		1/10	1/20	1/100	1/1000
.87	0	.18	.10	.06	.05
	10	.16	.09	.06	.05
	25	.15	.09	.06	.05

ASSUMPTIONS: RH STUDY POP. 1,200: 6,000 (1:5)

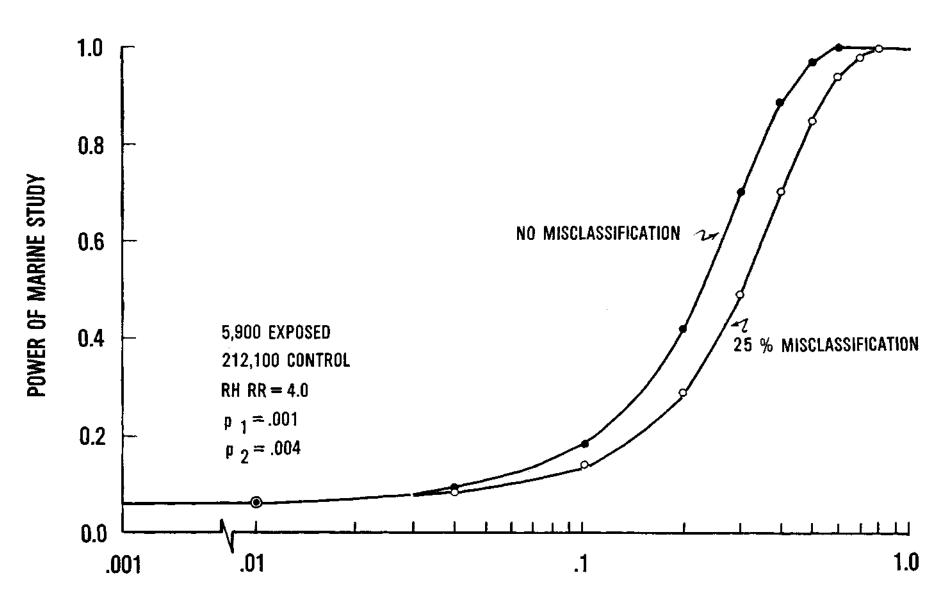
MARINE STUDY POP. 5,900: 212,100 NORMAL INCIDENCE OF DISEASE 0.001

DISEASE INCIDENCE IN RH 0.004

LINEAR DOSE - RESPONSE

MISCLASS. OF MARINE CONTROLS EXCLUDED

POWER CURVES OF THE MARINE STUDY CONSIDERING RELATIVE EXPOSURE AND MISCLASSIFICATION OF THE STUDY POPULATION



MARINE EXPOSURE/RANCH HAND EXPOSURE

MORTALITY ANALYSIS

POWER COMPARISON OF THE RANCH HAND STUDY TO THE MARINE POPULATION CONSIDERING MISCLASSIFICATION AND RELATIVE EXPOSURE *

POWER TABLE

RANCH HAND % POWER			MARINE	STUDY POWE	:R
	% MISCLASSIFICATION		EXPOSURE LEVELS RELATIVE TO RANCH HAND		
		1/10	1/20	1/100	1/1000
.92	0	.41	.17	.07	.05
	10	.36	.16	.07	.05
	25	.28	.13	.06	.05

ASSUMPTIONS: RH STUDY POP. 1,200; 6,000 (1:5)

MARINE STUDY POP. 21,900: 196,100

NORMAL INCIDENCE OF DISEASE = 0.01

DISEASE INCIDENCE IN RH = 0.02

LINEAR DOSE - RESPONSE

MISCLASS. OF MARINE CONTROLS EXCLUDED

* INCORRECT POPULATION NUMERICS BASED ON ENVIRONMENTAL FATE

OF TCDD

MORTALITY ANALYSIS

POWER COMPARISON OF THE RANCH HAND STUDY TO THE MARINE POPULATION CONSIDERING MISCLASSIFICATION AND RELATIVE EXPOSURE *

POWER TABLE

RANCH HAND POWER 1-B	% MISCLASSIFICATION	MARINE STUDY POWER EXPOSURE LEVELS			
	·	RELATIVE TO RANCH HAND 1/10 1/20 1/100 1/1000			
.87	0 10 25	.38 .17 .07 .05 .33 .15 .06 .05 .26 .13 .06 .05			

ASSUMPTIONS: RH STURY POP. 1,200; 6,000 (1:5)

MARINE STUDY POP. 21,900: 196,100

NORMAL INCIDENCE OF DISEASE = 0.001

DISEASE INCIDENCE IN RH = 0.004

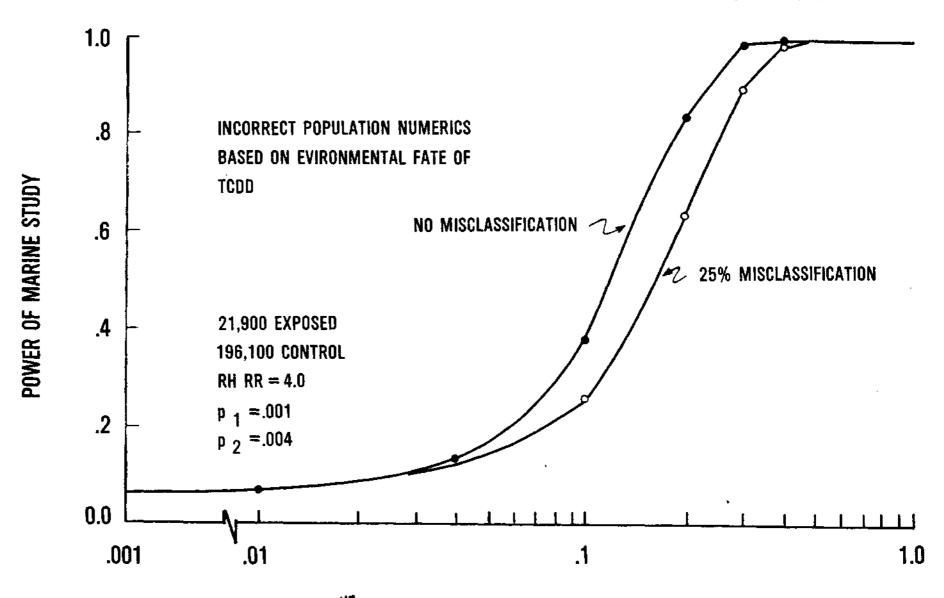
LINEAR DOSE - RESPONSE

MISCLASS. OF MARINE CONTROLS EXCLUDED

* INCORRECT POPULATION NUMERICS BASED ON ENVIRONMENTAL FATE

OF TCDD

POWER CURVES OF THE MARINE STUDY CONSIDERING RELATIVE EXPOSURE AND MISCLASSIFICATION OF THE STUDY POPULATION



MARINE EXPOSURE/RANCH HAND EXPOSURE

CONCLUSIONS

RANCH HAND VERSUS OR PLUS THE MARINE POPULATION

- OVERWHELMING ALLOCATION PROBLEMS FOR "EXPOSURE-NONEXPOSURE" IN MARINES
 - MISCLASSIFICATION BY GAO GRITERIA = DILUTIONAL EFFECT
 - ALLOCATION BY PERSONAL HISTORY = BIAS
- MARINE EXPOSURE 1/1000 OF RANCH HAND EXPOSURE
- MARINE RANCH HAND POPULATIONS DIFFER BY HOST FACTORS; AGE, RACE, EDUCATIONAL LEVEL, ETC
- •• BY CONSIDERATION OF EXPOSURE DIFFERENTIAL AND MISCLASSIFICATION, RANCH HAND STUDY FAR MORE POWERFUL THAN INDEPENDENT MARINE STUDY OR ADDITIVE STUDY TO INCLUDE MARINES
- •• ADDITION OF MARINE POPULATION TO RANCH HAND POPULATION = UNACCEPTABLE SCIENCE