

Uploaded to VFC Website ~ October 2012 ~

This Document has been provided to you courtesy of Veterans-For-Change!

Feel free to pass to any veteran who might be able to use this information!

For thousands more files like this and hundreds of links to useful information, and hundreds of "Frequently Asked Questions, please go to:

Veterans-For-Change

Veterans-For-Change is a 501(c)(3) Non-Profit Corporation Tax ID #27-3820181

If Veteran's don't help Veteran's, who will?

We appreciate all donations to continue to provide information and services to Veterans and their families.

https://www.paypal.com/cgi-bin/webscr?cmd=_s-xclick&hosted_button_id=WGT2M5UTB9A78

Note:

VFC is not liable for source information in this document, it is merely provided as a courtesy to our members.

ltem ID Number	01599
Arther	·
Corporate Author	
Report/Article Title	Supporting Statement with Attachments
Journal/Book Title	
Year	0000
Mouth/Bay	
Caler	
Number of images	48
Bescripton Notes	Item includes: Supporting Statement which discusses aspects of the Ranch Hand II study, Letter from Thomas B. Bruton, Judge Advocate General dated 22 October 1984 regarding confidentiallty issues with the Ranch Hand II study, Fact Sheet sent to Ranch Hand II participants, and pages 17-55 of unknown source discussing the Ranch Hand II study

A. Justification:

1. In 1981, the Assistant to the President for Domestic Affairs and Policy, directed the Air Force to undertake the Ranch Hand epidemiology study, as recommended by the Interagency Work Group to Study the Possible Long-Term Health Effects of Phenoxy Herbicides and Contaminants. The initial portion of this ongoing study was begun in October 1981. The follow-up phase of this study will begin in 1985.

This series of questionnaires will be used as a part of the follow-up phases of the Ranch Hand study. A contractor (National Opinion Research Center [NORC]) experienced in interviewing techniques will conduct the questioning of study participants. The data derived from the questionnaire will be utilized by Science Applications International Corporation (SAIC) and the USAF School of Aerospace Medicine to statistically assess the existence and/or the development of various disease states in present and former Air Force personnel who participated in herbicide spraying (Operation Ranch Hand) during the years 1962 to 1971. A control group of nonexposed individuals will be additionally questioned. No previous data exists which can be used to assess the current health status of these groups.

2. Four data collection instruments will be used, all nearly identical to previously approved questionnaires (OMB #0701-0033). They will be administered by personnel of NORC, Chicago, Illinois. Two hundred participants who are newly entered into this ongoing study will be given an in-home interview, lasting approximately 1.5 hours, and their current and former wives will be interviewed as well (approximately 200 wives for 45 minutes). A 30-minute self-administered interval fertility history questionnaire will be mailed to the 2400 wives who participated in the 1981/82 baseline interviews. Additionally, 7863 previously identified but uncontacted Air Force veterans will be contacted by telephone and asked six questions relating to current state of health and socioeconomic status. These data will permit proper matching for these key demographic variables. All collected data will be used to determine the presence or absence of health effects related to wartime exposure to Agent Orange. If these data are not collected, resolution of major scientific and social issues will not be achieved.

3. Improved data collection techniques and program modifications have resulted in a projected 1021.5 hour <u>decrease</u> in interviewing time.

4. Duplication has been avoided through the action of the Cabinet Council Agent Orange Working Group, its Science Panel and Advisory Committee. These groups have coordinated Agent Orange and related research throughout the federal sector to prevent unnecessary duplication and its associated information collection burden. Thestudy protocol and the members of the Agent Orange Working Group have set a requirement to conduct this study over a 20-year period.

5. Similar health information from an identified population with quantifiable exposure to Agent Orange is unavailable from any other source.

6. Information will be collected from individual volunteers, and no small businesses or other entities will be involved.

7. Baseline data were collected in 1981-82 from this predominantly middle-aged population. Follow-up data are required in 1985 and 1987 so increasing disease incidence is detected promptly. The average age of this population places the members at a time when diseases associated with the aging process are most common. After 1987, data collection will only occur at 5-year intervals.

8. This data collection effort is being conducted in full compliance with 5 CFR 1320.6.

9. The White House Office of Science and Technology Policy, the Cabinet Council Agent Orange Working Group, its Science Panel, and Advisory Committee have maintained a continuing review of this project and approved the data collection methods, frequency of collection, instructions and record keeping procedures, and report formats. Additionally, periodic contact (at least annually) is maintained with key members of the study population.

a. <u>Name</u>	Address	Telephone	Contact
Mr Jack Spey	Ranch Hand Association 850 Tarpon Drive Fort Walton Beach FL 32548	(904) 243-5696	1983,1984
Mr. Ralph Dresser	3410 Stonehaven Drive San Antonio TX 78230	(512) 699-0761	1983,1984
Mr. Charles Hubbs	6002 Summerhill Road Temple Hills MD 20748	(301) 899-6716	1983,1984
Mr. Delmar Spivey	2524 Jennifer Terrace Palm Harbor FL 33563	(813) 78 4-96 81	1938,1984

b. There have been no unresolved problems during the consultations.

c. Other public contacts have included briefings to House and Senate committees, press releases, press conferences, and speeches to public scientific and nonscientific audiences.

10. Confidentiality is granted in accordance with direction of the U.S. Air Force Judge Advocate General and will be strictly maintained. Since "the protective privilege ends where the public peril begins," appropriate civil agencies would be notified in the event serious medical problems which impact public health and safety are identified. The Fact Sheet sent to all potential participants and the Judge Advocate General's letter of 22 October 1984 are attached (attachments 1 and 2, respectively).

11. Sensitive Questions:

a. The questionnaire contains questions on the following sensitive topic areas:

Marital and nonmarital relations Reproductive histories Birth defects Alcohol history Use of marijuana

b. Responses relating to sexual activity and outcome are necessary for assessing the incidence of birth defects and reproductive effects alleged by a number of Vietnam veterans. Additionally, since Vietnam was a complex environment, other factors which could bear upon observed disease incidences must be evaluated. It is essential to the study that these questions be included.

12. There is no cost to the respondents. The data collection for this study will cost the Air Force \$670,000 in FY85, \$218,000 in FY86, \$677,000 in FY87, and \$221,000 in FY88. These costs are based on a firm, fixed-price contract between the Air Force and SAIC, McLean VA. These are actual costs and the Air Force will incur no additional costs for data collection using these question-naires.

13. Each of the 7,863 previously uncontacted subjects will be contacted by telephone and given the 6-minute short questionnaire (pages 275-276 of the attached USAFSAM-TR 82-42 [attachment 3]). Two hundred of these individuals will be selected as replacements for other noncompliant individuals and given the additional baseline questionnaire (pages 1-153 of USAFSAM-TR 82-42). Their wives will also receive the baseline spouse questionnaire (pages 159-193, USAFSAM-TR 82-42). The 2600 spouses of subjects who took part in the study in 1981-82 will be sent a self-administered fertility questionnaire, slightly modified from that given at baseline (pages 159-193, USAFSAM-TR 82-42). The instrument will be identical in format but will only collect interval data since the baseline collection effort in 1981-82. Except for the 200 replacement subjects, individuals will only be contacted once.

Consultation with respondents has occurred (see paragraph 9a above). Specific time burdens for each of these questionnaire instruments are shown below. As noted, a decrease of more than 1,000 hours has been realized relative to the baseline effort in 1981-82. The time estimates are based on the mean time required for administration of the same instruments to the same or similar populations at baseline. Adequate time has been included in the Information Collection Budget for these tasks.

Table 1

BURDEN ESTIMATES FY85/86

Instrument	Source (USAFSAM- TR 82-42)	Number Responde 1981/82		Duration (Hours)	Tota 1981/82	1 <u>1985</u>	Difference 1981/82 vs 1985
Study Subject (Baseline)	pp 1-153	1532	200	1.5	2298	300	-1998
Spouse (Baseline)	pp 159 -19 3	1500	200 .	0.75	1125	150	-975
Spouse Follow-Up (Interval History)	Modified from pp 159 193	- 0	2600	0.5	0	1300	+1300
Telephone Questionnaire	Modified from pp 275 276	69 -	7863	0.1	6.9	786	+779
Next of Kin	Not being used	85	0	1.5	127.5	0	-127.5
			Net Di	ifference	(in hours)	-1021.5

14. The above decrease in burden is due to program modification from the requirements of the baseline data collection phase.

15. The results of the requested data collection will not be published as raw data; rather, they will be statistically analyzed by SAIC under contract to the U.S. Air Force prior to publication . All statistical methods and procedures are in accordance with the protocol of the study which underwent extensive peer review and was approved by the Agent Orange Working Group. After the data have been analyzed, a report will be prepared for public release in early 1987, just prior to the start of the next follow-up phase. These same questionnaires will be readministered in 1987, and the results of the analysis of the new data released in 1989. Data collection using these instruments will begin as soon as they are approved and continue until the end of the first follow-up phase in February 1986. The second follow-up phase will begin in May 1987 and continue until March 1988. Additional follow-up data collection efforts will take place in 1992, 1997, and 2002, in accordance with the previously approved study plan.

B. Collection of Information Employing Statistical Methods

1. All 1278 of the Air Force personnel who were directly involved in the aerial spraying of herbicides in South Vietnam from 1962-1971 have been identified and all 1256 who survived their tour of duty were included in the study. No subsampling was used in the "exposed" group. Approximately 20,00 personnel from C-130 equipped units in Southeast Asia were selected as potential comparison subjects. The "nearest-neighbor" matching technique of Kupper was used to select an 8:1 matched set of comparisons for each "exposed" individual (matched on age, sex, rank, and military occupational category). After the order of the matched set was randomized, the first willing comparison and the "exposed" individual were invited to participate in the study. Thus, all "exposed" individuals and a random selection of the comparison group were involved in the baseline and follow-up data collection phases of the study. Details are provided below:

Table 2

Respondent Selection

	Exposed	<u>Comparison</u>
Population	1256	20000
Selected for Potential Use	1256	10048
Selected for Data Collection in 1981-82	1256	1256
Selected for Data Collection in 1985	1202*	1202

*54 have died

Table 3

Response Rates

Group	<u>1981-82</u>	<u>1985</u>
Exposed Group	97%	97%
Comparison Group	93%	93%

2. The statistical methods used for sample selection were described in paragraph B1 above and are more fully discussed in attachment 4 which is taken from the Study Protocol (USAFSAM-TR 82-44). After the comparison "universe" was selected, "nearest-neighbor" matching resulted in a selection of an eight-member set of comparisons for each exposed individual (matched for sex, race, age, and military occupational category). A single comparison was then randomly selected for participation in the data collection effort. No estimation was required and no stratification techniques were used. Accuracy of data collected in the baseline was achieved through reviews of medical records and birth/death certificates. Similar procedures will be used during the follow-up phases. No unusual problems requiring more specialized sampling procedures occurred. After the second follow-up phase (1987), further data collection efforts will only occur at 5-year intervals.

3. Response rates in the baseline collection phase were quite high and are expected to remain so throughout the follow-up phases of the effort. Ninety-five percent of the individuals who participated in the baseline expressed a strong desire to remain in the study. Nonresponse in the exposed group can not

be corrected through the inclusion of additional individuals since the entire "universe" was included in the study. Extensive statistical approaches to the assessment of bias arising from differential participation and other factors are included in the requirements of the contract with SAIC. All of these issues of cohort selection, sample size, statistical analysis, frequency of data collection and appropriateness of the study have been evaluated and approved by the Agent Orange Working Group.

4, Pretesting of the data collection instruments for the follow-up phase of the study will not be necessary since they are identical to the questionnaires used at baseline. The only modifications occur in changing dates ("1981" or "1982" to 1985) and the collection of interval fertility data (1982-1985) rather than life-long data. Similar modifications of specific questions will be needed in the 1987 questionnaire to reflect 1985-1987 interval data.

- 5. Consultants for Statistical Aspects of the Study
 - Peer Review Groups

Reviewing Agency

Date

1.	University of Texas, School of Public Health	Jun 1979
2.	Air Force Scientific Advisory Board	Aug 1979
3.	Armed Forces Epidemiological Board	Aug 1979
4.	National Research Council, National Academy of	Dec 1979
	Sciences	

- Advisory Committee of the Agent Orange Working Group Robert Miller, M.D., Chairman Chief, Clinical Epidemiology Branch NCI, NIH (Room 8C41) 7910 Woodmont Avenue Bethesda MD 20814 Telephone: (301) 496-5785
- Science Applications International Corporation (Contractor) James Striegel, Ph.D. 8400 Westpark Drive McLean VA 22102 Telephone: (703) 821-4600
- National Opinion Research Center (Subcontractor) Mary C. Burich University of Chicago 6030 South Ellis Chicago IL 60637 Telephone: (312) 962-1033

20324

2 8 0 27 1934

JA

Reevaluation of Assurance of Confidentiality, Project Ranch Hand II

· • *

: • •

- AF/SG

1. We have reviewed the issue of granting full confidentiality to the study participants in the Ranch Hand II study. There has been no significant change in the legal issues regarding the granting of full confidentiality since our initial recommendations to you in 1980 and 1981. We recommend that there be no change to the current grant of strict confidentiality with the two exceptions.

2. This recommendation is based upon a review of the current case law, statutory and regulatory law, and the public policy issues governing the protection of the public health and safety. Even though there is no federal statute mandating the disclosure of information obtained during the course of the Ranch Hand II study, we still remain subject to complying with a valid court order for production as well as adhering to the court supported proposition that "the protective privilege ends where the public peril begins". (<u>Tarasoff v. The Regents of the University of California</u>, 551 P2d 334 [Cal 1976]).

3. The statutory authority relied upon by the CDC/VA in granting full confidentiality to their Agent Orange study participants is applicable only to CDC epidemiological and other specified research projects. It has no application to an Air Force study. Furthermore, it is our opinion that this statute does not grant any protection to the CDC in resisting a valid court order for production, nor does it grant immunity to the CDC in complying with the principles ennunciated in <u>Tarasoff</u> when the public health and safety are involved. The CDC determined that it was not necessary to state these possible, though remote, exceptions to the promise of full confidentiality. We believe that these exceptions should be stated in any notice of confidentiality.

4. If you desire further discussion on this matter, please let us know.

Jum & Stant

THOMAS B. BRUTON Major General, USAF The Judgo Advocate Ceneral United States Am Inca

INTRODUCTION

The USAF School of Aerospace Medicine, Brooks AFB, Texas, is conducting the study.

You are being invited to participate in this study because of your specific duties and period of assignment in Southeast Asia.

PURPOSE

To determine whether there is a causal relationship between your duty in Southeast Asia and adverse health experience.

METHODS

An in-depth health questionnaire will again be administered to you by a member of the health evaluation team from the National Opinion Research Center (NORC).

A complete profile of your current health will be obtained by physical examination which will be conducted by the Scripps Clinic and Research Foundation in La Jolla, California.

An additional questionnaire and physical examination will be given by these same organizations in 1987. Other examinations are planned for 1992, 1997 and 2002.

Your travel expenses (including food and lodging) for the physical examination will be paid by the Air Force. Lodging will also be provided for accompanying family members, but their food and travel expenses are not covered by the Air Force.

A stipend of \$100 per day will be paid to participants who are not on active duty, Government employees, or otherwise precluded by law from receiving such a stipend.

Confidentiality is to be strictly maintained. However, legal confidentiality of medical information is always based on the proposition that "the protective privilege ends where the public peril begins." Therefore, serious medical problems which impact public health and safety or a judicial order to release medical data will be the only circumstances in which information on a particular study participant would be released. The Air Force and the Justice Department were successful in preventing the release of health data from the first examination during a major court case in 1984.

If for example, a participant were found to have typhoid fever or tuberculosis and his illness directly impacted the health and safety of others, a committee composed of a physician (who is a specialist in the illness in question), a physician of the participant's choosing, a flight surgeon, an Air Force lawyer, and a representative from the participant's occupation will be formed to review the information. Before any information is disclosed, the committee must determine that the findings jeopardize the public health and safety.

These same confidentiality procedures were provided during the first examination in 1982, and no problems arose. No one was grounded or had his job adversely affected by his participation in the study. There is no reason to suspect that this examination phase of the study will be any different.

BENEFITS TO YOU

You will receive a comprehensive health review and physical examination of top level, executive caliber at no cost to yourself.

You will be completely informed of all examination procedures, you can decline to take any specific portion of the examination that you wish, and you will be completely informed of all examination results.

The information from this study will be provided to your personal physician if you so request.

Questions concerning the study may be referred in writing to the USAF School of Aerospace Medicine, Epidemiology Division, Brooks AFB, Texas 78235-5000, or if more convenient, the information may be provided by phoning AUTOVON 240-2414, or within the state of Texas call collect at (512) 536-3309, or from outside the state of Texas call toll-free 1-800-531-7231.

Please complete the attached locator card and advise the USAF School of Aerospace Medicine, at the above address and phone number, of any address or phone number changes.

and the second second

V. Epidemiologic Study Design: Matched Cohort

A. Design Considerations

1

The goal of this study clearly mandates a comprehensive epidemiologic approach, incorporating mortality, and historical, current, and followup morbidity studies. Exposure to herbicides during the 1962-1971 time period may have initiated long-term health effects that may or may not be progressive. If such effects are detectable by a review of the subject's past medical history, and can be verified, direct links to compensation issues can be made. Current health status, as mirrored by a large number of recent VA claims and inquiries, is of major interest, because such claims and inquiries may indicate medical conditions that might be confirmed by a comprehensive physical examination. If analyses of both mortality and morbidity data yield only indeterminant or weakly suggestive findings, it may be that sufficient time has not yet passed for substantial emergence of longterm health effects. This dictates a requirement for a follow-up element to the study.

" et i et

Methodological shortcomings are inherent in each element of this comprehensive study. To some extent, the classical deficiencies of each particular epidemiologic approach are compensated by the concurrent use of the other elements. For example, the low chance of identifying a relatively uncommon disease solely by the use of a mortality study is offset by the inclusion of a current morbidity study. The relatively quick feedback that can be attained from current morbidity and mortality studies will serve to better define the follow-up study, and will help to alleviate problems that arise as a result of changes in diagnostic criteria and methods over time. Nevertheless, problems that can affect ascertainment of disease in all phases of the study will remain. Inaccurate patient recall of antecedent events, the distortion of information by knowledge of anticipated symptomatology, and participant or observer knowledge of their exposure status can only be corrected to a limited extent by review of records for symptom validation and "blind" assessment pro-In addition, fundamental problems dealing with adequate selection of tocols. a control group and limiting loss to study can influence any comprehensive epidemiologic investigation. These and other pitfalls in study design will be discussed in more detail in Section VIII.

The management of this project will be conducted through standard Air Force Research and Development procedures, including program monitors at Air Force Headquarters and Air Force Systems Command, and a Program Management office at Brooks AFB, Texas. Contract monitors will insure that all contractual efforts are conducted according to strict quality assurance procedures, and an on-site monitor will insure that the physical examinations are conducted in strict accordance with the study protocol.

Since the study has three elements and confronts a health issue with incompletely specified or uncertain endpoints, strong potential bias, and severe time contraints, the following design represents the best overall framework for achieving validity. The design process is complex and in itself time dependent.

B. Selection and Ascertainment of the Populations for Study

(1) The Exposed Military Groups

(a) Operation RANCH HAND Personnel

Operation RANCH HAND personnel flew C-123 aircraft in RVN during 1962-1971. Data from hand-compiled lists obtained through the RANCH HAND Association (a reunion organization), Air Force personnel records, unit historical records, and actual C-123 flight orders, place the herbicide exposed population at approximately 1264 individuals. Of those personnel confirmed as RANCH HAND participants, 25% are still on active or reserve duty, with the remainder being composed of retired, separated, or deceased persons. To identify all RANCH HAND participants, an indepth search was conducted of all organizational records stored at the Military Records Division, National Personnel Records Center (NPRC), St. Louis, Missouri.

Introductory letters will be sent to the last known address of all identified persons, and nonresponse will be pursued by cross-locator systems available within the government (e.g., Social Security Administration, VA, Internal Revenue Service). Significant efforts will be made to account for at least 99% of the total population (see Figure A-2, Section XV). Because of the limited number of RANCH HAND personnel, no subsampling of the exposed group is planned in any phase of the study. All members will be strongly encouraged to participate in all phases of the investigation.

All RANCH HAND personnel are males currently ranging in age from 30-69 years (mean = 42.4 years). The normal C-123 crew composition was one pilot, one copilot/navigator (both officers), and one spray equipment console operator (enlisted) in the rear of the aircraft. The aircrew officerenlisted ratio is 2.2:1; however, the inclusion of RANCH HAND support personnel (predominantly enlisted) in the study will make the overall officer-enlisted ratio 1:1.7. Approximately 98% of the officers and 92% of the enlisted men were Caucasian. Attempts have been made to identify all maintenance personnel assigned to the RANCH HAND units. Maintenance of the RANCH HAND aircraft was performed within a step-wise organizational structure. Routine daily maintenance (primary) was conducted by flight line support personnel who were often dedicated exclusively to RANCH HAND operations. More extensive maintenance (secondary) was carried out by consolidated support units at the base level, which were also responsible for non-RANCH HAND C-123s as well. Major aircraft overhauls and modification were conducted by maintenance units at Clark Air Base, Philippines. The maintenance personnel in these centralized units were not directly assigned to RANCH HAND, and their exposures to RANCH HAND C-123 aircraft and herbicide cannot be validated, From 1962 through 1964, the primary flight line maintenance teams were dedicated to RANCH HAND aircraft, and these individuals have been identified by the mechanisms described above. In 1965, flight line maintenance was performed by personnel of the centralized maintenance organization (secondary), and it is not feasible to adequately identify all of these individuals from available records. After 1966, the RANCH HAND organization transferred their

base of operations to a new location, and primary maintenance was once again performed by personnel assigned specifically to RANCH HAND. These individuals have been readily identified. Thus, maintenance personnel directly assigned to RANCH HAND will be included in the study. These complexities are summarized in Table 4.

Table 4

FEASIBILITY OF IDENTIFYING AIRCRAFT MAINTENANCE PERSONNEL (TOTAL POPULATION) EXPOSED TO HERBICIDE ORANGE

Time	Primary Maint Personnel ¹	Secondary <u>Maint_Personnel</u> ²
Jan 1962-Jul 1964	Yes	No
Aug 1964-Dec 1966	Yes/No ³	No
Jan 1967-Oct 1971	Yes	No

¹individual assigned to RH; total number (denominator) known ²individual not assigned specifically to RH, although may have serviced the aircraft; denominator not ascertainable

³other documents permit ascertainment of a portion of this group

Because of the significant combat hazard associated with low, slow flying missions, some early RANCH HAND crewmembers were elite volunteers (see Risk-Taking Bias, Section VIII, C). In fact, RANCH HAND crewmembers comprised one of the most highly decorated units during the RVN Conflict. Anecdotal stories reveal that most crew members were, on occasion, heavily exposed to Herbicide Orange due to normal or combat induced equipment malfunctions within the air-craft. Many former RANCH HAND personnel are expected to be currently employed in the aerospace industry as commercial airline pilots, airline managers, and flight mechanics. RANCH HAND personnel still on active duty are expected to be found in senior management positions.

(b) Alternate Exposed Populations

(1) Introduction

The principal investigators, members of all of the peer review committees, and independent consultants have clearly recognized that the statistical power of this RANCH HAND study is suboptimal for the detection of specific uncommon conditions or diseases. This limitation is inherent because the size of the RANCH HAND population is fixed at approximately 1200 individuals, and it cannot be increased. A brief review of alternate military populations is in order to highlight the significant advantages of the RANCH HAND population. The desire to achieve more optimal statistical power by merely increasing the size of the population under study must be balanced with a careful analytic process which assesses the exposure level of alternate populations, and categorizes them as either additive or nonadditive to the RANCH HAND study population.

(2) U.S. Army Ground Personnel

Some U.S. Army personnel were undoubtedly exposed to herbicides during their duty in Vietnam; however, the objective ascertainment of exposed individuals is not possible. Any attempts to identify individuals assigned to combat units which may have been exposed would result in an unacceptable degree of misclassification since U.S. Army personnel records do not exist which would allow the accurate identification of soldiers below the battalion level. This lack of demoninator data, and the high degree of misclassification in determining the exposure status of Army troops makes this population unsuitable for inclusion in the framework of the RANCH HAND Study.

(3) Ancillary Air Force Groups (Non-RANCH HAND Personnel)

Air Force handlers of herbicide drums in RVN were exposed to herbicides because of drum leakage. As the drum handlers were ad lib participants, no personnel designator was assigned to these individuals, thus prohibiting computer tracking and identification. The size of this population is unknown, but it is expected to be small (less than 200), as the majority of drum handlers are known to have been Vietnamese. Additional groups such as U.S. Army helicopter crews, casual observers (both Army and Air Force), and experimental fighter-bomber personnel who may have occasionally conducted spray operations were also potentially exposed. However, population-at-risk determinations for all of these groups cannot be made, and any identification of individuals exposed in these situations must rely on self-selection or incomplete ascertainment. Also, the selection of suitable control groups for a study of these individuals is difficult if not impossible.

(4) U.S. Marine Corps Troops

On 16 November 1979, the GAO released a report which suggested that a herbicide-exposed population of nearly 22,000 U.S. Marine Corps troops could be identified, and that this identified group would be appropriate to study. Records exist which locate Marine Corps battalion headquarters near the C-123 spray paths. The GAO made several improper assumptions to conclude that all of the identified marines were in fact exposed. Specifically, all battalion troops were assumed to be located at the battalion headquarters. Further, the effect of prevailing winds on the direction of spray drift, and the photodegradation of the chemicals were not considered by the GAO. The National Research Council panel considered the GAO analysis, and proposed a study of 5900 marines who were "near" spray paths on the same day

as the spraying. The "exposed" group was to be contrasted with the mortality experience of 212,000 presumably unexposed controls (also marines). The RANCH HAND study described in this protocol consists of approximately 1200 exposed individuals and 6000 controls for the mortality study phase. Despite the fact that the RANCH HAND Study involves a smaller sample size than the proposed Marine effort, the RANCH HAND Study is more powerful statistically. Specifically, lower exposure to herbicide by a conservative factor of from 1/10 to 1/1000 and misclassification in Marine exposure groups renders the Marine Study far less powerful than the RANCH HAND effort. As described in Section VI, misclassification and decreased exposure are seen to be independent factors additively decrementing Marine Study statistical power. Even when all 21,900 marines within the herbicide spray paths up to 28 days following the spray operations are considered exposed, the RANCH HAND Study is noted to be significantly superior.

(5) Conclusions

The Operation RANCH HAND participants are the most suitable of the military populations to study in evaluating the longterm effects of herbicide/dioxin exposures. The RANCH HAND group had a much higher level of exposure which was sustained over a prolonged period of time. This increased level of exposure implies that RANCH HAND personnel would be more likely to develop more acute and chronic symptoms from the exposure, and would manifest them sooner than the other exposed military personnel. The addition of significantly less exposed and/or misclassified groups to the RANCH HAND population for the attractive purpose of increasing statistical power would constitute an egregious dilutional error.

(2) Control Group (Not exposed to Herbicide Orange)

A review of all specialized flight units present in Southeast Asia during the RVN conflict, reveals clearly that there is no absolutely ideal control group for the RANCH HAND population. C-130 aircrew members and support personnel were selected because of sufficient population size, similar training profiles, and psychologic similarities to the RANCH HAND group.

Total ascertainment of the C-130 population is being conducted by computer and hand selection for specific military flying organizations, and foreign country service, during the interval from 1962 thru 1970. Over 2.3 million personnel records have been reviewed, and the approximate C-130 population size is 23,978 individuals. Aircrew members who flew C-130 aircraft in Southeast Asia during 1962-1970 were selected as controls for the RANCH HAND aircrew population. The C-130 flight line maintenance population were ascertained from personnel records by similar mechanisms, and served as the specific control population for the RANCH HAND support personnel. The proportions on active duty, and non-active duty status are expected to parallel the patterns in the exposed group.

Another possible control group, the non-RANCH HAND C-123 population, is known to be too small (approximately 3000) to provide adequate sampling flexibility and replacement under the proposed matched variable concept

(see below and Section VI). Also, many of the RANCH HAND aircraft were reconfigured for transport and insecticide missions and thus, the non-RANCH HAND C-123 crews responsible for these other missions may have been exposed to significant Herbicide Orange residue in these aircraft. Therefore, this group may not have been truly unexposed to herbicides, and was discarded as an appropriate control population. Crewmembers of C-7 transport aircraft were also considered as a potential control group; however, because of small sample size (1000-2000) and the fact that they served in RVN only during the post 1967 era, they were also dropped from consideration.

The normal crew composition of a C-130 is three officers and two enlisted personnel. The control group is considered to be "pure" from the standpoint of lack of occupational exposure to herbicide. The entire control group will be considered "nonvolunteer" with respect to abnormally high combat risk. While in general they will possess lifestyle characteristics and socioeconomic backgrounds similar to the exposed group, their overall combat morbidity/mortality and the resultant stress influences upon general health may be slightly less than in the exposed group. For those separated and retired C-130 controls, similar proportions to the exposed group are expected to be employed in the aerospace industry. Known and estimated factors of the control and exposed populations are summarized in Table 5.

(3) Matching Procedures and Rationale

Each member of the exposed group has been computer matched to a set of C-130 controls comprised of approximately 10 individuals using three variables. Since the uso groups are highly selected and inherently similar with respect to many variables, very close matches are feasible. This epidemiologic design incorporates a matched concept because: (1) a matched cohort design will provide maximum test power throughout the entire study, and (2) statistical intergroup comparisons may be made without normalization by three key variables known to effect symptom frequencies of interest, thus providing greater power for complex statistical testing. It is apparent that following the match, both exposed and control populations will be very nearly identical with respect to the three influencing variables so that a replacement concept is feasible (see F below). In the event that frequent match breaks occur, stratification tecnniques can be used.

The selection of the control group produces an inherent match for equivalent SEA experience, and additional matching has been conducted for (1) age, by year of birth and closest month possible, (2) Air Force Speciality Code (AFSC) as an absolute match, and (3) race (Caucasian versus non-Caucasian) as an absolute match. Specific rationale for these variables is as follows: (1) the age match controls for the many clinical symptoms and signs associated with advancing age, (2) AFSC controls for officer-enlisted status (as well as crewmember-noncrewmember status), a variable strongly linked to educational background, current socio-economic status, and moderately linked to age (5 year median difference) and socio-economic background, and (3) race controls for differences in chronic disease development, socio-economic background, etc.

COMPARISON OF THE STUDY GROUP TO POSSIBLE CONTROL GROUPS BY

Table 5

KNOWN AND ESTIMATED FACTORS

KNOWN FACTORS	STUDY GROUP	POSSIBLE CONTROL GROUPS		
	RANCH HAND C-123	Non-RANCH HAND C-123	<u>C-7</u>	<u>C-130</u>
POPULATION SIZE	1264	3000	1200	23,978
OFFICER/ENLISTED RATIO	1:1.7	1:2	1:2	1:2
AIRCRAFT FUEL (AV-GAS)	YES (+JP-4)*	YES (+JP-4)*	YES	NO (JP-4 only)
OCCUPATIONAL HERBICIDE EXPOSURE	YES	YES/NO**	NO	NO
ESTIMATED FACTORS			۰.	
OCCUPATIONAL INSECTICIDE EXPOSURE	2+	0	0	0
COMBAT HAZARD	4+	3+	3+	2+
RVN-IN COUNTRY ASSIGNMENT	4+	4+	4+	2+

*In 1968, aircraft were modified with a JP-4 booster. **Contaminated aircraft reconfigured for transport may have resulted in exposure to non-RANCH HAND personnel.

The inherent match for SEA experience controls for combat-induced physiologic, psychophysiologic, and other related morbidity and mortality disorders. Additionally, this inherent match may reflect the effects of alcohol consumption, the use of chemoprophylactic and/or illicit drugs, and the acquisition of tropical diseases associated with life in SEA. The comparisons of the exposed (RANCH HAND) subjects and their selected sets of controls are detailed in Appendix Table A-4. Only 4 of the ten categorical AFSC/case strata had less than ten controls for each exposed subject. The group of Caucasian pilots had a mean of only 9.5 controls per exposed subject, due to the extreme ages of several individuals, and the strata of Black pilots and other Black officers had means of 2.7 and 5.0 controls respectively. However, since there were only seven black officers in the exposed group and only thirty controls, high numbers of tight matches could not be achieved. Black enlisted aircrewmembers had a mean of 9.8 controls each.

4

(4) Computer Science and Statistical Details of the Matching Process

As described above, the matching for this project has been performed using occupational category, race and age. Five occupational three variables: categories (officer/pilot, officer/navigator, officer/other, enlisted/flight engineer, and enlisted/other) have been used to reflect socioeconomic status and aeronautical rating. The variable of race has been dichotomized into black and non-black. Ten matched controls have been selected for each exposed subject, regardless of current vital status. The computer method applied to select the control subjects is an adaptation of a procedure studied by Raynor and Kupper (Nearest Neighbor Matching on a Continuous Variable, Technical Report, Department of Biostatistics. University of North Carolina, 1979). As the first step, the RANul HAND and control groups were partitioned into ten strata using the categorical occupational and race variables. The Raynor and Kupper matching procedure was then applied iteratively within each of the strata to match for the continuous variable of age, given in months. The Raynor-Kupper procedure involves the following steps:

STEP #1. The RANCH HAND cohort in a given strata is randomly permuted.

STEP #2. The first RANCH HAND subject in the permuted set is selected for matching.

STEP #3. The closest available control is assigned to the selected RANCH HAND subject using the absolute value of the difference between the months of birth of the RANCH HAND and the control subjects. If the closest available control is further than 60 months from the selected RANCH HAND subject, a blank is assigned. Fied assignments are broken randomly.

STEP #4. Step #3 is repeated for all RANCH HAND subjects in the strata proceeding down through the permuted set, until the entire RANCH HAND cohort is exhausted.

STEP #5. Steps #1 through #4 are repeated ten times for each RANCH HAND subject to construct a 1:10 study set. At the completion of the matching activity, the RANCH HAND - Control study matrices for each of the ten occupation-race strata can be diagrammatically represented as in Figure #1.

Figure 1. MORTALITY ANALYSIS COHORTS

RANCH HAND COHORT	C1 CONTROL COHORTS C10					
R ₁	C _{1,1}	C _{1,2}	Ċ1,3	C _{1,3}	C _{1,10}	-
R ₂	C _{2,1}	C _{2,2}	C _{2,3}	C _{2,4}	C _{2,10}	
R ₃	C _{3,1}	C _{3,2}	C _{3,3}	C _{3,4}	C _{3,10}	
R4	C _{4,1}	C4,2	C4,3	C4,4	C _{4,10}	
•	•	•	•	•	•	
•	•	•	•	•	•	
•	•	•	•	•	•	
Rj	C12	00,1 C	1200,2	C _{1200,3} C ₁₂₀	0,4****	C _{1200,10}

Figure 2. MORTALITY MATRIX

RANCH HAND COHORT	<u>C1</u>		CONT	ROL COHORTS -			C ₁₀
R ₁	C _{1,1,M} '	C _{1,2,m} '	•••	Ċ _{1,5,} m'	C _{1,6} '	•••	C _{1,10} '
	C _{j,1,m} '	C _{j,2,m} '	•••	Cj,5,m'	C _{j,6} '	•••	C _{j,10} '
R ₁₂₀₀	C _{1200,1,m} '	C _{1200,2} ,m*	•••	C _{1200,5,} m*	C _{1200,6} '	•••	C _{1200,10} '

In each row of this matrix the controls are ordered from nearest to farthest in terms of age of the matched RANCH HAND person. The next operation defining the control group involved randomization of all of the controls in each row of each stratum matrix to negate the ordering by age. Then, the first five members of each control set for each RANCH HAND person are identified as being subjects in the mortality portion of the study. The resulting occupation-race strata matrices now have the form shown in Figure 2.

In Figure 2, $C_{j,k}$ ' or $C_{j,k,m}$ ' may be equivalent to any $C_{j,k}$ of Figure 1 due to the randomization process.

Table 6 summarizes the results of the matching process, and Appendix Table A-5 provides a more complete statistical description of the process. In these tables, the age difference between the month of birth of the control and the month of birth of the RANCH HAND person, (counting months from 1900) and the cumulative number of controls and the cumulative percentage with this difference are shown.

Age Difference (in Months)	Cumulative <u>Number of Controls</u>	Cumulative Percent
0	8612	70.6
1	10287	84.3
2	10749	88.1
3	10984	90.1
4	. 11167	91.6
5	11322	92.8
6	11410	93.5
12	11688	95.8
24	11921	97.7
36	12028	98.6
48	12129	99.4
60	12197	100.0

Table 6. RESULTS OF THE MATCHING PROCESS (1:10)

(5) <u>Study Group Selection Procedures</u>

(a) Mortality Analysis

A 50% random sample of each control set will be drawn and used to comprise a 1:5 mortality analysis, as described in section (4). The vital status of each subject in this sample and of all exposed subjects will be ascertained at a minimum frequency of every five years for the 20 year duration of the study. Those individuals dying of combat causes will be excluded from the mortality analysis as it is assumed that combat death is independent of herbicide effect. Further, the known differential combat death rate between the RANCH HAND and control groups can be attributed to the hazardous and unique nature of the RANCH HAND mission. Twenty-two RANCH HAND personnel (15 officers and 7 enlisted) died in combat. Medical record reviews will be accomplished to assess the illness experience of these individuals prior to combat mortality.

(b) Historical Morbidity Study

Retrospective or historical health data will be gathered on each exposed subject and from the first randomly selected mortality control from his set by questionnaire techniques. Living but noncompliant controls in the historical morbidity study will be replaced by a compliant control selected from the control set. In order to avoid an information gap for data on deceased individuals, surrogate interviews will be obtained from the first order next-of-kin of exposed and control subjects dying of noncombat related causes between the date of their assignment to Southeast Asia and the initiation of this study. Since the validity and accuracy of surrogate derived data may not be equivalent to data obtained directly from living study subjects and their spouses, these data will be subsetted for analysis. All available medical records, (military, VA, and civilian) will be reviewed for all subjects selected for this morbidity analysis.

(c) Prospective Morbidity Study

A baseline physical examination and review of systems will be conducted, and a prospective or followup approach will be used to assess the current state of health of study subjects using a series of questionnaires and physical examinations over the next 20 years. Each living exposed subject and the randomly selected primary control will be included in the questionnaire and physical examination phases. In this prospective study of morbidity, primary controls who are deceased, unaccountable or unwilling to participate in the followup studies, will be replaced by a willing subject from the remainder of the control set (Figure 3). The selected control for a RANCH HANDER dying of a noncombat cause will be retained throughout the questionnaire, physical examination, and followup phases of the study. Since the control's vital status and volunteerism should be independent of the matching sequence, many primary controls should enter the study. The remaining members of the control set will be used as replacement candidates for possible use later in the study (see section F below). All replacement controls will be clearly identified for the purposes of subset analysis so that population differences, if any, between the first randomly assigned selectees (noncompliant) and the replacements (compliant) can be assessed. Specific rules and procedures for study entry are found in Table A-6 and Figure A-3 of the Appendix.

(d)

. Alexenter

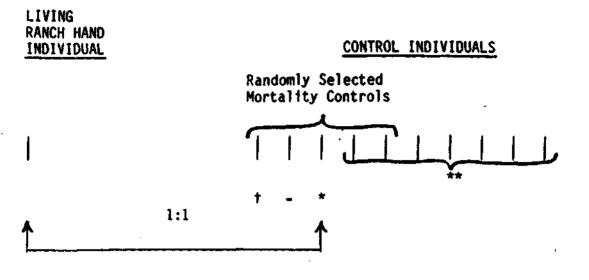
3.

The Interrelatedness of the Comparison Groups

It should be clear from the foregoing discussion that the study populations of the mortality, historical morbidity, and prospective fol-lowup phases are highly related but different. Once selected, the mortality control cohorts will remain unchanged throughout the 20 years of observation. The population under study in the historical morbidity phase will initially be a randomly selected subset of the mortality comparison group; however, some of these primary controls may be decreased or noncompliant for the voluntary aspects of this phase of the study. In this phase, noncompliant controls will be replaced, but deceased controls will not, as surrogate interviews with the Mext-of-kin will be used to reconstruct morbidity data. The subsetting and replacement procedures create the difference between the mortality and historical morbidity comparison groups. The population in the prospective morbidity phase is the comparison group from the retrospective phase plus additional replacements for the deceased controls. Thus, it is clear that the comparison groups are slightly different, but they would be identical if no deaths occurred since 1962 and all primary controls were compliant.

Figure 3.

SELECTION PROCEDURE FOR THE QUESTIONNAIRE, PHYSICAL EXAMINATION, AND FOLLOW-UP STUDY

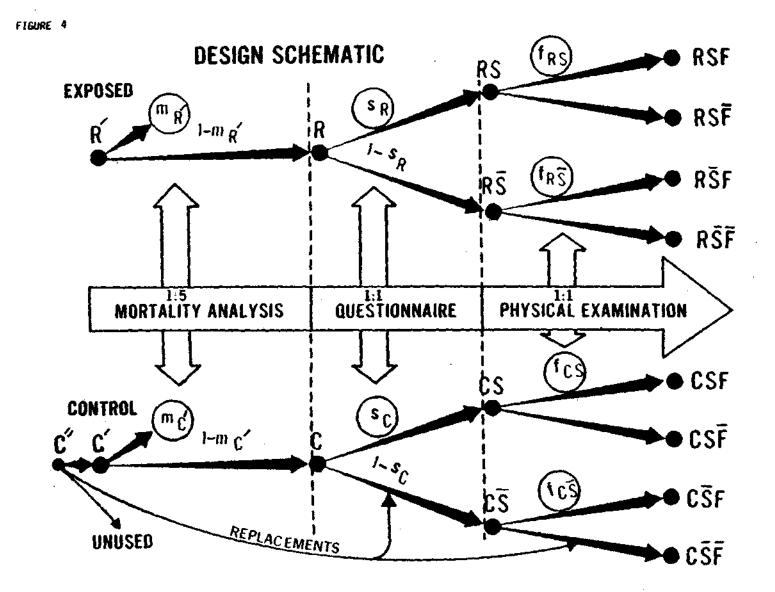


t Deceased

- Unwilling
- * Volunteer
- ** Replacement Candidates

C. Overview of Statistical Methodology

The design of the study is presented in schematic form in Figure 4. R' refers to RANCH HAND personnel and C" refers to the collection of all possible control individuals. As defined, F and C" will contain individuals who are deceased of noncombat causes. Combat deaths are excluded from R' and C". Since C" is approximately 20 times larger than R', a randomized subsample C' and C" will be obtained. C' will be constructed from C" by computer selection of the ten matched controls for each exposed study subject. As previously noted, close matches will be mide for the variables of age, AFSC, and race. The matched controls will form ten cohorts, C_1 through C_{10} , as shown in Figure A 50% random sample from each of the matched control sets of 10 will be 1. selected for inclusion in the mortality assessment so that a group, C' is obtained that consists of 5 matched controls for each exposed subject. These controls will be designated as initial replacement candidates for the morbidity and follow-up studies. The remaining individuals in the control set will be additional replacement candidates in the event that replacement must occur beyond the members of the mortality set (see Figure 3). C' will be constructed without regard to whether the individual is currently living or dead so that an assessment of noncombat mortality can be accomplished.



Referring again to Figure 4, R and C indicate living RANCH HAND members and primary matched controls. If m_R ' is the proportion of R' found to be deceased, then

$$R = (1 - m R')R'$$

The questionnaire will provide data concerning specific symptoms and other findings in the R and C groups. Thus, various questionnaire finding rates in R, s_R , will be calculated and compared with the corresponding rates in C, s_C .

The questionnaire will allow allocation of RANCH HAND personnel into those with symptoms on questionnaire, indicated by RS, and those without, RS. Similarly, the control individuals will be placed into symptomatic, indicated CS, and asymptomatic, CS groups.

The physical examination performed on individuals from R and C will allow estimation and comparison of rates of physical findings in these groups. Rates of abnormal physical findings can be symbolically indicated as f_R and f_C for RANCH HAND and control groups respectively. Comparison of these rates is very important and details will be discussed below.

Let f_{RS} be the rate of physical findings among RANCH HAND personnel with findings by questionnaire and let f_{RS} be the rate of physical findings among RANCH HAND people with no findings on their questionnaire. For most disease processes it would be expected that f_{RS} should be a larger rate than f_{RS} . If f_{RS} is observed to be equal to or less than f_{RS} , an interpretation of over-reporting may be warranted, although the possibility of subclinical disease is recognized. Rates f_{CS} and f_{CS} will also be estimated, and comparisons between f_{RS} , f_{CS} , f_{RS} and f_{CS} will be accomplished.

The eight rates mg', mc', sg, Sc, fgS, fgS, fcS, fcS and their refinements fully characterize this study. As depicted in Figure 4, "vertical comparisons of these rates provide relative risks mg'/mc', sg/Sc, fg/fc, fgS/fcS and fgS/fcS which are of central importance in defining herbicide effects. "Horizontal comparisons" relate fg to sg, fgS to fgS, fc to sc and fcS to fcS. Specifically, the ratio fg/sg is the ratio of physical findings to reported symptoms in the RANCH HAND population. This ratio may be contrasted with the ratio fc/sc and if fg/sg is less than fc/sc over-reporting is suggested. Likewise, if fgS is less than fgS, over-reporting is further suggested. A comparison of fgS/fgS to fcS/fcS contrasts the odds of findings given symptoms in the RANCH HAND population with the odds of findings given symptoms in the control group. If these odds are lower in the RANCH HAND group, overreporting is again implied. Further discussion of these rates is presented in Section V.G.

During the questionnaire and physical examination phases of this study, only one of the five randomly selected mortality study controls will be used for each RANCH HAND individual. If this control is unwilling to participate, another mortality study control will be used as indicated in Figures 3 and 7. These replacements will be carefully labelled for purposes of statistical analysis. A detailed discussion of this replacement concept is found in Section VI.

D. Mortality Study

÷

The second s

(1) Introduction

The mortality, retrospective morbidity, and follow-up studies are components of a "non-concurrent" prospective study used in the observation of a specially exposed group or industrial population starting from some date in the past. The initial exposures occurred 11-19, years ago and varied in intensity and duration from one RANCH HAND. member to another. Access to employment, medical, or other types of records is an obvious requisite for such a study. The classical "case-control", retrospective study is not operative in this protocol due to the lack of defined clinical endpoints. The mortality study will be conducted in two phases; a review of past mortality, and a continuing assessment of the death rate in the exposed and control cohorts over the twenty year duration of the RANCH HAND II project.

Based upon USA vital statistics, 8.6% of the study subjects are expected to have died between completion of their Vietnam tour and initiation of this study. Of these deaths in the control group, approximately 30% should have been due to cardiac causes, 24% to neoplasia, 13% to accidents, 5% to cirrhosis, and 0.1% to leukemia.

(2) Data Collection Methods

The mortality status of the exposed cohort and the randomly selected controls will be ascertained using multiple techniques including: payments of Veterans Administration Death Benefits, Social Security Administration Records, Air Force Accounting and Finance Center wage and retirement payments, and interviews with subjects or their families. Death certificates, autopsy reports, and medical records will be obtained for each deceased subject. The International Classification of Disease, Ninth Revision, 1978, will be used for coding. At the time of the first followup examination, all participants will be asked to allow an autopsy to be performed at government expense at the time of their death, and have the tissues forwarded to the Armed Forces Institute of Pathology, and the results sent to USAFSAM.

(3) Analysis of Mortality Data

(a) Basic analyses

Considering the basic groups R^4 and C^4 in Figure 4, individuals will be classified into three categories: alive, dead, or unaccounted. If a large number of individuals in each group are unaccounted for, the study can obviously be severely biased. Thus, significant effort will be expended to reduce the unaccounted category as much as possible. At most, 1 to 3 percent of both groups can be allowed to remain unaccounted, with a 1% rate

being preferred. If for example, the mortality rate in C' is 0.10, then an unaccountability rate of 0.01 could alter the mortality rate by as much as 10%. Whatever the unaccountability rates, the pattern of unaccountability must also be compared between groups R' and C'. For example, the possibility of age differences must be examined, particularly if the unaccountability rates are high. The following paragraphs discuss the analysis of mortality under the assumption that low unaccountability rates have rendered the mortality analysis meaningful.

Multiple mortality assessments will be accomplished during the course of this study, one at the beginning of the study, using available mortality data on the basic mortality cohorts in C' and R' (5:1 ratio), and others using mortality data on R' and all controls used in the study (both C' and replacements) as controls accumulate prospectively. The procedures described here will be used in all of these assessments.

Henceforth, within the protocol, the term "mortality data" does not distinguish between that data collected initially and that data collected in the future.

The mortality data will be analyzed using several different approaches. Crude age-specific death rates will first be calculated and tabulated. Age will be divided into k strata, and person-years will be observed for each strata as will be the number of deaths in each strata. In this manner a tabular display will be developed as shown in Table 7.

Table 7

Ranch Hand			Controls			
Age <u>Group</u>	Person Years	Deaths	Death <u>Rate</u>	Person Years	Deaths	Death <u>Rate</u>
1	Ρ ₁₁	m ₁₁	r ₁₁	P ₂₁	m ₂₁	r ₂₁
2	P12	m ₁₂	r ₁₂	P ₂₂	ጣ ₂₂	r ₂₂
3	P ₁₃	m13	r ₁₃	P ₂₃	^M 23	r ₂₃
•	•	•	•	•	• •	•
•	•	•	•	•	•	•
•	•	•	•	•	•	•
k	P _{1k}	^m ık	۲ık	P _{2k}	^m 2k	۲ _{2k}

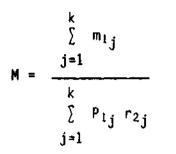
STRATIFIED FORMAT OF AGE-SPECIFIC DEATH RATES

Since the death rates r_{1j} and r_{2j} are Poisson variables, they can be contrasted directly. If the relationship of r_{1j} to r_{2j} is found to be consistent between age strata (within statistical variability), a summary mortality index may be calculated. One summary index that will be calculated is the Standardized Mortality Ratio (SMR) which is (Armitage, 1971):

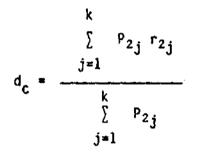
 $SMR = M \times 100$

ł

ことの こうしょう 一個語語を見ていたがない していたいない あんちょう



"Classical" standardized mortality ratios using national mortality data as the reference will not be calculated for RANCH HAND II due to the effects of the healthy worker phenomenon. The term Σm_{1j} is the total number of deaths observed in the RANCH HAND group while $\Sigma P_{1j} r_{2j}$ is the number of deaths that would be expected were the age-specific RANCH HAND death rates the same as the age-specific control death rates. Thus the concern is for an SMR greater than 100%. If a crude death rate for controls, d_c , is calculated as



then the standardized crude rate for the RANCH HAND group dRH is

 $d_{RH} = M d_{C}$.

An approximate statistical test would regard d_{RH} as a Poisson random variable with mean $d_{C\ast}$

An alternative approach to the provision of a proportionate mortality ratio is that of Breslow and Day (1975). In this treatment, a multiplicative model is employed, for example:

where λ_{ijk} is the mortality rate, θ_i is the contribution due to population differences (RANCH HAND versus Control), ϕ_j is the contribution due to age

group, and ψ_k is the contribution due to length of time in RVN, etc. The statistical approach here is via maximum likelihood.

Logistic models (Walker and Duncan, 1967) have been extensively studied at USAFSAM for application in cardiovascular disease analysis. These models, in the herbicide context would have the form

 $P = [1 + \exp(\alpha + \beta_1 A + \beta_2 T + \beta_3 R + \beta_4 E + \beta_5 A E + ...)]^{-1}$

where

- P = probability of death
 - A = age in years

 - T = length of time in RVN R = indicator variable for race
 - E = exposure variable

and where α_1 , β_1 , i=1,2,... are coefficients to be estimated from the data. Testing for a group difference can be accomplished by estimating β_{μ} and the interaction coefficients such as βς. If all interaction coefficients involving the exposure variable E are zero and E is treated as a O/1 variable, Cox (1958a, 1958b) has shown that the most powerful test for non-zero B4, in the setting of matched pairs, is McNemar's test. This latter test makes full use of the paired design of the study. For McNemar's test, the data are cast into a 2 x 2 table as shown in Table 8. In this table, "a" is the number of pairs in which both members have died, "b" is the number of pairs in which only the RANCH HAND person has died, etc. Using McNemar's test, the test statistic

$$\chi^2 = \frac{\left| b - c \right|^2}{b + c}$$

is calculated and referred to the chi-square distribution with one degree of freedom. Cox (1966) and Meittinen (1969) provided extensions of McNemar's test for R controls per exposed (R-to-1 matching). Of course the above analyses will be accomplished considering all deaths, and deaths by specific cause.

As previously discussed, RANCH HAND personnel may be characterized as risk takers. This risk taking behavior may be associated with increased mortality from a variety of causes. On the other hand, herbicide exposure has caused neuropathy in the RANCH HAND personnel, one could anticipate that this dis-ability would increase the probability of accidental death. Therefore,

Table 8

FORMAT OF MCNEMAR'S TEST

CONTROLS

RANCH HAND Personnel	DEAD	ALIVE	TOTAL
Dead	a	b	a+b
Alive	c	d	c+d
Total	a+c	b+d	n

accidental death rates among RANCH HAND participants will be corrected for risk taking. This can be accomplished by including assessment of risk taking behavior in the questionnaire, indepth interview, and psychological evaluation. Both control and RANCH HAND mortality could be corrected using these measures, with the resultant rates being less biased and, therefore, a better indicator of exposed versus control effect.

(b) Mortality analysis without covariates.

The first step in the statistical analysis of survival data is descriptive, i.e., the construction of summary measures which provide a basis for comparing different exposure groups without any allowance for the effects of possibly confounding variables (e.g., age) except perhaps for some limited stratification. Since one must expect many "losses to follow-up", only methods which take full cognizance of this complication will be considered. It should be pointed out that all the methods described below assume independence between censoring (e.g., loss to follow-up) and death or morbid event, although some techniques permit different patterns of censoring in different exposure groups.

The life table method can be adapted to obtain a step-function approximation to survival distributions in the presence of censoring (Chiang, 1968, Gross and Clark, 1975). The failure time distribution is the function $F^{0}(t)$ which provides the probability of death at or before time t in the study. The Kaplan-Meier estimator of $F^{0}(t)$ is $\hat{F}^{0}(t)$ where

$$f^{o}(t) = 1 - \pi [1 - 1/R(T_{i})]$$

isD(t)

In this equation, D(t) is the "death set" at time t, i.e., the set of all indices i of individuals who were observed to fail before time t. $R(T_{i})$ is the number of individuals who were at risk just before time T_{i} , the time of death (or morbid event) of the ith study individual in D(t). A nonparametric approach to testing the equality of survival distributions in a matched

pair study has been developed by Wei (1980). His statistic is a generalization of the Gehan (1965a) statistic. A second test for homogeneity of survival distributions for discretized failure data is the test for marginal homogeneity in a KxK table due to Stuart (1955). Thirdly, the McCullough Model and test may be used on the KxK array to test for marginal homogeneity and stochastic ordering.

(c) Mortality analysis with covariates.

These methods allow adjustment of mortality rates or morbidity rates using covariates such as age, race, length of time in RVN, AFSC, risk taking score, etc. For the purposes of this discussion it will be assumed that the covariables are categorical, that there are only two such covariables and the covariables do not interact in affecting the hazard of death or morbidity. These assumptions can all be relaxed using available methods.

The hazard function $h_i(t)$ for the <u>ith</u> individual in the study is the function which provides the conditional probability of death or morbid event in the time interval (t, t+dt) given his survival up to time t. The function $H_i(t)$ where

$$H_{j}(t) = \int_{0}^{t} h_{j}(\tau) d\tau$$

is called the cumulative hazard for the ith individual. It is readily shown that the failure time distribution $F_i^0(t)$ is given by:

سر بورو الربان الواقعان ال

 $F_{i}^{0}(t) = 1 - exp(-H_{i}(t))$

From this last equation it follows that h_j and F^0 are transforms of each other, hence the dependence of F^0 on covariables may be modeled via h_j . This may be accomplished as follows. Let $X_j(t)$ and $Y_j(t)$ denote discrete valued stochastic processes pertaining to the <u>ith</u> individual and describing two covariates of interest (e.g., one may be an exposure variable and the other may be covariate such as age or crew position). A basic model for hazard is:

$$h_{j}(t) = \exp \left[\xi X_{j}(t) + nY_{j}(t)\right]$$

where ξ and η are "log-relative risks". This model may be extended to allow for any number of possibly interacting factors. Inference about log-relative risks may be drawn using either an approach derived from D. R. Cox (1972) by E. Peritz and R. Ray (1978) or using an approach described by Frank (1977). Another model, termed the proportional hazards model, is given by

$h_j(t) = \lambda_0(t) \exp \left[\beta X_j(t)\right]$

The proportional hazards model has been discussed, for the special case that Xi(t) does not change with time, by Cox (1972). A test for the equality of survival distributions in a matched pair study which incorporates the proportional hazard model has been given by Breslow (1975). A test of fit for the proportional hazards model is given by Schoenfeld (1980).

E. Morbidity Study

またい はないあい

(1) General Considerations

A vigorous attempt to determine the morbidity experience of all exposed subjects and their primary controls will be undertaken using questionnaires, indepth personal interviews, and physical examinations. A waiver will be requested from the U.S. Attorney General so that medical information collected during the conduct of this study may be exempted from subpoena into Federal Court. Total confidentiality of medical information will be granted to subjects who are not on active duty, and partial confidentiality will be given to active duty subjects with release of information to the DOD only in instances where there is a public safety or national security risk. The schedule and method of contact with the study subjects is depicted in the Appendix Table A-7.

(2) Questionnaire Methods

All living exposed subjects and their primary controls will be offered a comprehensive personal and family health questionnaire administered in the subject's home by a civilian contractor.

In addition to subject interviews, a face-to-face interview will be conducted with the current spouses of the subjects to obtain a more accurate and complete assessment of fertility and reproductive function. Reproductive information that will be collected includes but is not limited to the number of live births, the number of still births, the number of miscarriages, the number of children conceived, the number of abnormal offspring, and the total years of marriage. Previous spouses of divorced or remarried subjects will also be interviewed to obtain similar data. Interviews with the first order next-of-kin of deceased subjects will provide morbidity data on the subject prior to his death. Whenever subjects, their spouses or next-of-kin will not consent to participate in a face-to-face interview, attempts will be made to elicit the information by telephone.

The questionnaire is an important part of this study because noncompliance rates for the physical examination and its face-to-face medical interview are expected to be substantially greater than non-compliance with the initial questionnaire. The questionnaire serves a four-fold purpose: (1) to capture baseline personal and medical data on subjects who might be noncompliant for subsequent physical examinations, (2) to serve as a cross-reference

source for objective data obtained at the time of physical examination, (3) to obtain a targeted medical inventory, independent of the physical examination process, and (4) to obtain health perception data to serve as a foundation for the replacement strategy. As depicted in the Appendix, Figure A-2, only an estimated 40% of the RANCH HAND population will participate in the examination, while at least 65% will respond to the questionnaire. The information collected by questionnaire from these additional 309 individuals and their controls will provide valuable morbidity data which would otherwise be lost. The questionnaire (see Section XI) will emphasize identification data, RVN tour history, dermatologic conditions, neuropsychiatric conditions, fertility aberrations, genetic defects in offspring, sensory defects, and personality factors. A targeted medical invantory will be included in the questionnaire, and will inventory symptoms prior to, during, and after duty in RVN as well as those currently manifested. It will take approximately six months to complete all initial questionnaires on both groups. The questionnaire will be "fieldtested" by the contractor on former Air Force personnel with RVN experience. Specific questions on the questionnaire will be directed to verifiable information, wherever possible. Questionnaire development and refinement, including specific response verification procedures have been pursued through civilian contract. Questionnaire data will be cross-linked and integrated with medical record information and physical examination findings. Questionnaire data from individuals not completing all phases of the study will not be discarded, but will be incorporated within the entire data base where statistically appropriate. Each participant will be asked to sign release forms so that all civilian health records, including those of dependents, can be obtained and reviewed as necessary. Attempts will be made to obtain pathological reports and specimens following surgical procedures. Federal health records on all family members on file in the NPRC will be retrieved. For retired members, and separated members with VA privileges, all available VA medical records will be obtained. All retrieved medical records will be reviewed, scored, compared to questionnaire data for reliability, and then be entered into a repository system. I entified participants who are nonresponsive to questionnaire will be pursued to determine status, disinterest, moribund state or death, etc. These individuals will be cross-referenced in other federal record systems in an attempt to achieve total ascertainment. Death certificates and autopsy reports will be retrieved on all dead exposed and matched control subjects for the mortality analysis. Birth/death certificates will be sought for all offspring.

(3) Physical Examination

A voluntary comprehensive physical examination will be offered to all individuals in both the exposed and primary control groups within one year of questionnaire administration. The condition for entry into the examination phase of the study will be the completion of the baseline questionnaire. In the event that the primary control does not complete both the questionnaire and the physical examination, a replacement will be selected from the control set [See Figure 3 and Section F(3)]. Statistical testing will be conducted by a variety of techniques on both questionnaire and examination findings. At the time of physical examination, an extensive physical examination, medical history, and review of symptoms will be conducted. A standardized protocolwill be used to insure comparability of data. This will provide crossreference data to the initial questionnaire and to medical record data, if retrievable. Specific response verification and bias indicator questions will be included in this interview as well.

(a) Examination Parameters

A comprehensive physical examination will be conducted on all willing participants. The examination will be structured as outlined below and in Section XII and will be performed at the earliest practical time following the completion of the questionnaire. The close sequencing of these study components will limit the development of major symptoms in the interval between the questionnaire and the examination. Examinations will be performed under contract at a single civilian medical center having dermatologic. neurologic and electromyogram/ nerve conduction capabilities. Informed consent forms will be obtained for all procedures. Physicians and technicians will handle all participants without a knowledge of exposed or control status, and will conduct the examinations by standardized protocols to minimize vari-ability. Medical students, interns, and residents will not be allowed to perform these examinations, and specialty trained neurologists and dermatologists will perform the appropriate portions of the examination. An onsite monitor will insure that the examination protocol is followed. All laboratory tests will be subject to rigid quality control. Laboratory and physical examination data will be measured on a continuous scale whenever possible in order to improve statistical power in the analysis.

Under special circumstances, additional testing will be accomp-Karvotyping of the individual and his family members will be conlished. sidered if clinical history or physical examination findings are suggestive of Most well conducted studies have shown that, when present, this need. chromosomal abnormalities due to TCDD are transient. If on detailed analysis of the baseline examination and questionnaire, reproductive areas are heavily affected, routine karyotyping may be included in the test battery for the followup phases of the study. TCDD analysis on blood and urine will be considered in the future provided that (1) strong cause and effect relationships can be ascribed to Herbicide Orange and (2) high resolution mass spectrometry technology achieves 10 femtogram sensitivity with high isomeric Serum, urine, and semen specimens will be obtained from all specificity. participants, aliquoted, and preserved at -70°C for possible analysis in the These serum and/or urine specimens will also be used for analysis of future. porphyrin metabolites if analytic techniques make this a feasible diagnositc Extensive immunologic function analyses will be conducted on a procedure. randomly selected group of subjects.

Physical examination and laboratory data will be placed in the member's coded master file for detailed cross-analysis to questionnaire data. Information identifiable to the subject will not be released without his consent in accordance with the Privacy Act. However, in accordance with Air Force regulations, active duty flying personnel and active duty air traffic controllers found to have conditions which are disqualifying for flying duty will be temporarily "grounded" pending resolution of the medical condition.

AND MUSIC

1.11

i,

Physical Examination Profile

General Physical Examination FBS, 2 Hr Post Prandial Urinalysis BUN/Creatinine Cholesterol/HDL Triglycerides Serum Protein Electrophoresis	Hemoglobin Hematocrit White Blood Cell Count and Differential Platelet Count RBC Indices Sedimentation Rate Prothrombin Time	CPK ECG Chest X-Ray VDRL/FTA Cortisol Differential Thyroid Profile (RIA) Pulmonary Function Studies Blood Alcohol
Dermatologic Examination Urine Porphyrins Urine Porphobilinog Delta-aminolevuleni	en	
Neuro-Psychiatric Examin General Neurologic Psychological Batte MMPI WAIS WRAT Halstead-Reitan Wechsler Memory Cornell Index	Examination Nerve Cond ry: Velociti	
Reproductive Examination LH, FSH, Testosteron Semen Analysis	ne	
Neoplastic/Hepatic Examin SGOT SGPT GGTP	nation Alkaline Phosphata LDH (Isoenzymes in Hepatitis B Antigo Bilirubin, Total a	f elevated) ens/Antibodies
Additional Studies (Indiv ination) Karyotyping Hepatitis A Antigens Antibodies Anti-Nuclear Antibod Quantitative Immunog	face photog ly Skin Biopsy	phoresis file and full- raphs
Immunologic studies (conc Enumeration of B and Enumeration of Monoc		cted group of subjects) Function

(4) Analysis of Questionnaire and Physical Examination Data

The Questionnaire and Physical Examination will produce data of three types: (1) dichotomous, (2) polytomous and (3) continuous.

Dichotomous (e.g., present/absent) rates will be evaluated using the tools described above for mortality analysis. For example, the questionnaire will provide data concerning the first occurrence of disease states by age, and standardized rates and relative risks may be calculated. The occurrence of such findings can be related to age, time spent in RVN, exposure, and other variables using logistic models followed by McNemar's test where appropriate. These tests will examine the presence or absence of group effect and allow assessment of the statistical significance on non-unity relative risks.

Polytomous findings will occur in both questionnaire and physical examination responses. As an example consider retinal findings categorized into four grades, and studied as a function of age and exposure group as represented in Table 9. In this table the x_{ijk} 's are counts of occurrence. In analyzing tables such as these, techniques as described by Bishop, Fienberg, and Holland (1975) will be used. Specifically, if m_{ijk} is the expected value of x_{ijk} , general log-linear models of the form

 $\ln m_{ijk} = u + u_1(i) + u_2(j) + u_3(k) + u_{12}(ij)$

 $+ u_{13}(ik) + u_{23}(jk) + u_{123}(ijk)$

will be used, where $u_1(i)$ is the effect of RANCH HAND membership alone on cell frequency, $u_{12}(ij)$ is the effect of an interaction on RANCH HAND membership with retinal grade, etc. This model can work with dichotomous as well as polytomous data. Under appropriate conditions on expected values of entries in Table 9, the pairing in the study design can be used with the data being organized as shown in Table 10. In Table 10, N_{ij} is the number of pairs such that the exposed person has retinal grade i, and the control person has retinal grade j. Appropriate tests for this setting are indicated by Fleiss (1973) and McCullough (1978).

With regard to continuous variables, the intended method follows Carpenter (1977) who found substantial gains in analysis efficiency by matching cases, subsequently employing covariance analysis to remove non-controlled effects. The conditional logistic regression model for relative risk, Holford, White and Kelsey (1978), is also applicable and will be used.

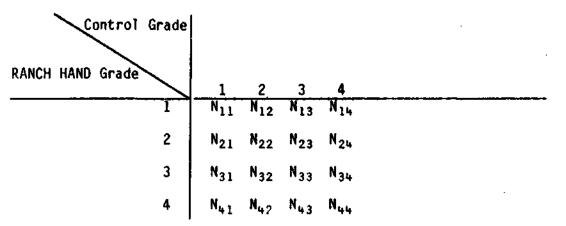
Table 9

FORMAT OF CATEGORICAL REPRESENTATION OF RETINAL CHANGES

RANCH HAND PERSONNEL CONTROLS Age Category 1 2 3 4 1 2 3 Retinal Category 1 X₂₁₁ X₂₁₂ X₂₁₃ X₂₁₄ $X_{1,1} X_{112} X_{113} X_{114}$ 2 X₁₂₁ X₁₂₂ X₁₂₃ X₁₂₄ X221 X222 X223 X224 X_{231} X_{232} X_{233} X_{234} $X_{131} X_{132} X_{133} X_{134}$ 3 $X_{141} X_{142} X_{143} X_{144}$ X241 X242 X243 X244 4

Table 10

FORMAT OF PAIRING FOR GRADES OF RETINAL FINDINGS



(5) <u>Analysis of Fertility/Reproduction Data</u>. The herbicides under consideration in this study have been alleged to effect fertility and/or reproductive functioning. An attempt will be made to address these allegations by analyzing at least three primary variables: the total number of conceptions since exposure in RVN, the number of miscarriages in spouses since exposure in RVN and, the number of abnormal offspring since exposure in RVN. The interview with current and former spouses will provide much more accurate information on fertility and reproductive functioning than if similar data were obtained from the male subjects themselves. The study questionnaire will provide the number of miscarriages, abnormal offspring and of live births. The sum of the number of miscarriages, still births, and live births will provide an estimate of the total number of conceptions. If differing divorce rates are found in the RANCH HAND and control groups, this may render the average number of years of marriage and the distribution of the years of marriage different in the two groups. This will be investigated and adjusted for if need be, either by analyzing total number of conceptions divided by (or normalized by) the number of years of marriage, or by using a more detailed covariance analysis. Further, the ratio of the number of miscarriages to adjusted total conceptions will be calculated and compared, as will be the ratio of the number of abnormal births and adjusted total conceptions.

In summary, the following statistics relating to fertility will be calculated and analyzed at the very least:

TOTAL

CONCEPTIONS = #Live Births + #Still Births + #Miscarriages

NORMALIZED FERTILITY	_	TOTAL CONCEPTIONS	
INDEX	Ξ	YEARS OF MARRIAGE	

MISCARRIAGE FRACTION # MISCARRIAGES TOTAL CONCEPTIONS

ABNORMALITY # ABNORMAL OFFSPRING FRACTION TOTAL CONCEPTIONS

F. Follow-up Study

(1) Study Adaptations

Following complete data analysis of the initial mortality and morbidity studies, adaptive or restrictive health surveys will be developed and administered to all follow-up study subjects three, five, ten, fifteen and twenty years after the initial questionnaire. Similarly, a condensed physical examination profile that will achieve adequate sensitivity and specificity for prospective diagnosis will be developed. The adaptive physical examination will be offered to all follow-up participants, and will also be conducted in years three, five, ten, fifteen, and twenty (see Appendix, Table A-5). An interim examination in year three is essential in this study because the age group under study is approaching that portion of the mortality/illness incidence curve with the steepest slope. A lapse of five years between the first two examinations could easily miss significant development of disease in the intervening years. Ample precedent for interim examinations can be found in the Framingham cardiovascular disease study, and in the follow-up evaluation of West Point graduates being conducted by the Air Force.

(2) Entry Criteria

All exposed or control individuals completing the baseline questionnaire and physical examination will be entered into the follow-up; further continuation will depend upon the member's willingness/ability to participate in additional health surveys and condensed examinations. Specific study entry rules are detailed in Table A-6 and Figure A-3 of the Appendix.

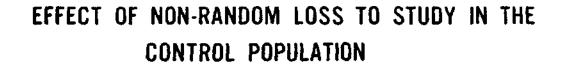
(3) Loss to Study; Key Issues

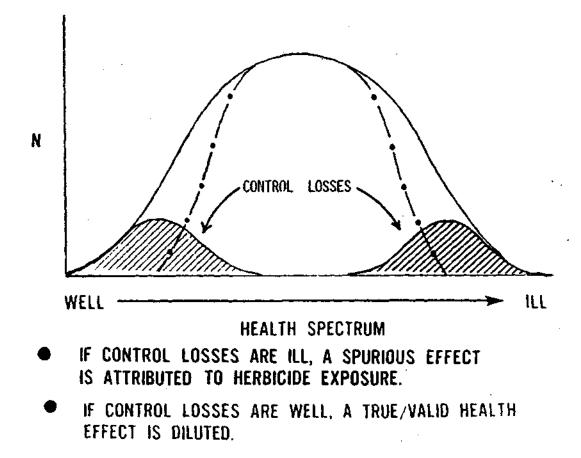
Loss of participants over time adversely affects any epidemiologic study in two ways. At the sizes of the study groups decrease, statistical power also declines, and bias is injected into the study if losses are not randomly distributed in the study populations. It is reasonable to assume that in this study, losses will be non-random with greater non-compliance among individuals who perceive their health as "well," since there is less incentive for this group to continue participation. As shown in Figure 5, such a differential pattern of loss will alter the population, and skew the frequency distribution curve.

Most previous epidemiologic studies have approached the problem of declining statistical power by beginning the study with multiple controls per exposed subject, and passively allowing attrition to occur throughout the study period. However, this approach does not address the problem of bias. This study will take an active approach to both of these problems by using a replacement concept. As a control is lost to study, a replacement will be chosen from the original set of ten matched controls. The replacement will be selected from the control set, and will have a perception of health similar to that of the lost control (Figure 6). The replacement strategy will maintain statistical power and the integrity of the matched design despite loss to study in the control group, and will correct anticipated bias while minimizing the number of required physical examinations.

At the initiation of the follow-up study, loss of an exposed member will not be cause to cease surveillance of his primary matched control. In the event of a control loss (for reasons other than death), another control from the set will be brought to study (Figure 7), the comprehensive questionnaire will be administered, and a baseline physical examination performed.

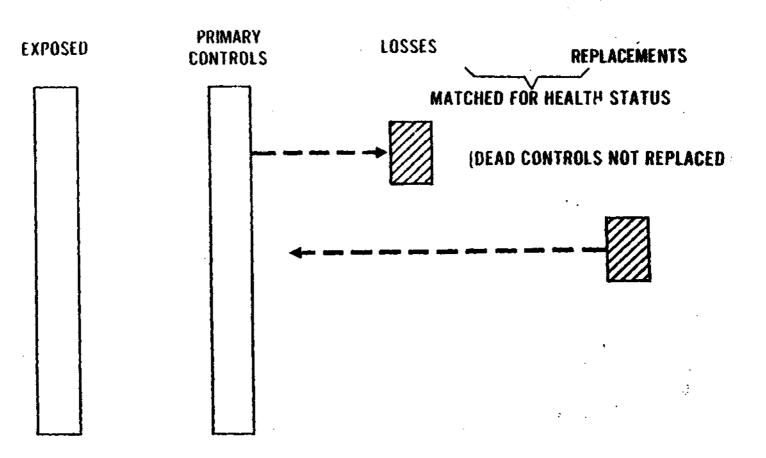
If a control is noncompliant for one portion of the study and is replaced by another control, the noncompliant individual will be approached at the time of subsequent questionnaires and examinations, and encouraged to reenter the study. If he reenters, both he and the replacement will be included in the evaluation. Similarly, noncompliant exposed subjects will also be aggressively recruited for all subsequent study phases.







THE REPLACEMENT STRATEGY



46

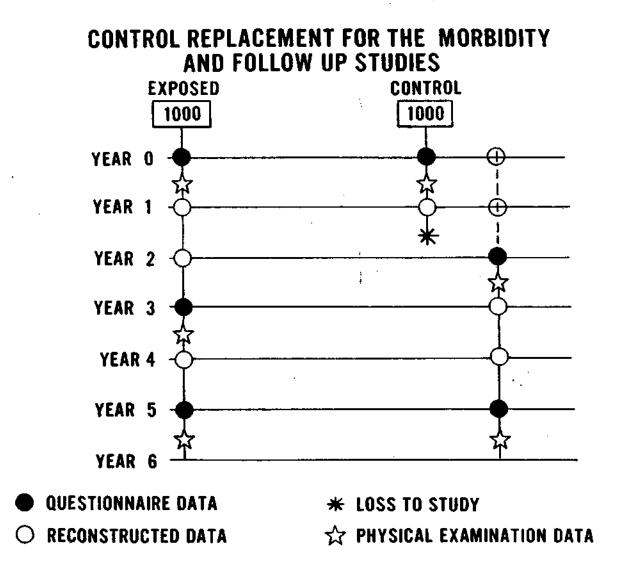


FIGURE 7

47

•

For exposed and control individuals who drop out of the study but subsequently re-enter, medical data for the intervening years will be reconstructed from questionnaire and interview responses. IN ALL CASES OF LOSS-TO-STUDY, INTENSIVE EFFORTS WILL BE MADE TO DETERMINE THE SPECIFIC REASONS FOR NON-COMPLIANCE, AND DATA FROM REPLACEMENT CONTROLS WILL BE REVIEWED TO ASSESS COMPARABILITY WITH THE LOST INDIVIDUALS. Medical record reviews of new entrants will continue throughout the follow-up period.

(4) Study Length

The follow-up study is initially planned for 20 consecutive years. Procedures, progress, and interim results of the study will be monitored by an independent scientific review group, responsible to the Office of Science and Technology Policy in the White House.

G. Determination of "Disease"

(1) Introduction

Since this study is dealing with an unknown clinical endpoint with unknown latency, determination of a disease state by statistical methodology is a prime scientific thrust of the investigation. From the literature, chloracne is the only generally accepted chronic disease associated with high exposure to dioxin. The questions of primary interest are: (1) Does a history of chloracne invariably lead to future disease? and (2) In the absence of chloracne, is there emergance of other attributable diseases? Under a broad concept of "spectrum of illness", either or both of these conditions are possible. The clarification of their respective contributions to the natural history of past or of subsequent "disease" is of significant interest.

(2) Discussion

Inferences about a disease state from this study can be derived from several logical approaches. These approaches can be grouped into two categories: (1) those dealing with symptoms which can be used to construct a symptom complex that may represent disease, and (2) those dealing with physical signs which in themselves represent disease. In the former, one can form a subset of individuals that have symptoms (e.g., infertility) and study them during the morbidity and follow-up studies. Focusing on the overall patterns of alleged symptoms and categorizing them into a symptom complex may identify those individuals with a disease syndrome, or those at higher risk of developing disease (e.g., genetic disorders, cancer). In the latter approach, data on abnormal physical signs (e.g., genetic defects in offspring) and laboratory results can be compared between exposed and non-exposed groups in an attempt to again establish the presence or absence of disease. By putting this array of data into a logical decision-making scheme, specific relative risks can be calculated in the follow-up study, and specific response patterns can be inferred as shown in Figure 8.

OVERT EFFECT SUBCLINICAL OVER-REPORTING $M_R > M_C$ $M_R = M_C$ $M_R = M_C$ S_R > S_C $S_R = S_C$ S_R > S_C $F_R \geq F_C$ $F_R > F_C$ $F_R = F_C$ $F_{RS} = F_{CS}$ FRS > FCS FRS- FCS $F_{RS} > F_{CS}$ $f_{R\overline{S}} \ge f_{C\overline{S}}$ FRS=FCS MORTALITY/SYMPTOM/ SIGN REGRESSION **NO REGRESSION** SIGN REGRESSION ON **ON EXPOSURE ON EXPOSURE SEEN EXPOSURE** $F_{R} = F_{RS} S_{R} + F_{R}\overline{S} (1 - S_{R})$ 5

INTERPRETATION OF HORIZONTAL COMPARISONS

÷.,

:

FIGURE B

and a second second second

Again referring to Figure 8, at least three clinical patterns can defined. These patterns are delineated using relative risks (mr/mc, sr/sc, fr/fc etc., between group or "vertical" comparisons, referencing Figure 4) and using within group ("horizontal" study) comparisons such as regressing symtoms and findings rates against an index of herbicide exposure, and other comparisons. Specifically, an overt clinical effect would be marked by: an increased mortality rate in the RANCH HAND group (mr > mc), an increased rate of symptom formation in the RANCH HAND group (sr > sc), and an increased rate of objective medical findings in the RANCH HAND group as compared to the control group (fr > fc). Further, the occurrence of physical or objective medical findings would consistently relate to symptoms in the overt case (that is, frs > fcs and frs > fcs³, and finally, in the classic instance, mortality, and symptom and sign formation would be seen to be increased with increasing herbicide exposure.

A subclinical pattern is indicated in the central column of Figure 8. In this setting, one expects no statistically significant differences in mortality or symptom reporting between the two groups, exposed versus control. However, one expects a consistent predominance of medical signs in the RANCH HAND group with regression of the signs on increasing herbicide exposure.

A pattern strongly suggesting over-reporting is presented as the right column of Figure 8. In this setting, there is no difference between the groups as regards mortality or medical sign incidence; however, more symptoms are reported by the RANCH HAND group. While in this pattern the RANCH HAND subjects are reporting more symptoms, objective medical finding rates are not consistent with symptom reporting. When no regression of symptoms on exposure level is found, over-reporting is clearly and strongly suggested.

This discussion of response patterns has used regression on an exposure index in a central way. Development of such an index is discussed below. It is noted, however, that a direct index of exposure can be confounded by other factors such as cellular repair mechanisms or bioaccumulation in adipose tissue with release over time upon weight loss. Use of other factors, such as time since exposure, should help to overcome these confounders.

The strength of any inferences made from these analyses is dependent upon the statistical power inherent in the study. In addition, due to the possibility of latency being a factor in this study, a negative analysis at any time within the study does not categorically imply lack of disease, since sufficient time for emergence may not have passed.

H. Exposure Indices

(1) Exposure Concepts

A major concern in conducting this study is the lack of accurate exposure data. Although most personnel assigned to RANCH HAND squadrons were undoubtedly exposed to Herbicide Orange and TCDD, the exposures within the group must have varied widely. Exposure to herbicides and TCDD by RANCH HAND personnel occurred almost daily. Anecdotal information suggests that many had direct skin contact which was repetitive over a long period of time (one-year tour for most individuals). Further, it is also suggested that most RANCH HAND personnel felt that the herbicides employed in the operations were not toxic to animals and man, and hence, they did not exercise the caution in handling these chemicals that is recommended today.

From a historical review of RANCH HAND operations, it appears most individuals can be classified into one of three groups based on their likely potential for exposure to the herbicides:

- (1) Pilots, Co-pilots and Navigators: Iow potential
- (2) Crew Chiefs, Aircraft Mechanic, and other Support Personnel: moderate potential
- (3) Console Operators and Flight Engineers: high potential

The "pilot" group received most of their exposure during preflight checks as well as during the actual dissemination missions. The crew chief group experienced contact with herbicides during dedrumming and aircraft loading operations, as well as during on-site repair of the aircraft and spray equipment. The console operator group was exposed while supervising the loading of the aircraft, during ground testing of equipment, and by tank leakage during dissemination missions.

The available historical records on Operation RANCH HAND indicate that personnel assigned to the project seldom had a "routine" work schedule or environment, thus complicating estimates of the level of herbicide and dioxin exposure. Since actual exposure data (e.g., mg of herbicide/kg body wt) are not available, an exposure index will be used. The exposure indices will be calculated for each RANCH HAND individual to obtain frequency distribution, and will be calculated by evaluating the known factors that would have influenced exposure. These will include such factors as:

(1) Date of tour with RANCH HAND in Vietnam.

(2) Number and lengths of tours in Vietnam with RANCH HAND.

(3) Number of herbicide dissemination missions (as reflected by flying hours and air medals).

(4) Herbicides employed (records are available that reflect the amount of each herbicide sprayed each month and year).

(5) Crew position.

(6) Routes of exposure (the major route of exposure for most RANCH HAND personnel was probably percutaneous, although exposure through inhalation may have also been significant). A crude exposure index which is applicable to the entire RANCH HAND cohort is expressed with the following formula:

 $E_i = q_i X T_i$

In this formula, E_i is the calculated exposure for the ith RANCH HAND member, q_i is the quantity of TCDD-containing herbicide sprayed from aircraft assigned to the ith subject's base during his assignment, and T_i is the length of the ith subject's assignment (tour length). However, great care must be exercised when applying the above index. For example, the index should be used as an independent regression variable against clinical findings only within occupational strata, to avoid confounding occupational effects with exposure effects. Different degrees of regression between clinical findings and the exposure index can be expected in differing occupational groups since: (a) modes of exposure are likely to be different in different occupational categories, (b) socioeconomic correlates within occupational category could confound an herbicide effect, and (c) other exposures which could synergistically or antagonistically interact with TCDD-containing herbicide may be correlated with occupational category.

Another factor which must be considered when applying this crude exposure index is the problem on confounding a possible herbicide effect with an effect associated with tour length. Being in a comabt zone is a major psychophysiological stress, and time spent in such an area may be significantly associated with changes in long term morbidity and/or mortality. This crude exposure index, when used alone, could result in a positive regression with disease incidence or prevalence which is not due to the herbicide exposure. An approach that will correct for this potential confounding is to regress observed medical findings on both E_i and T_i to differentiate the independent effects of herbicide exposure and combat zone experience.

The values of q_1 and T_1 needed to calculate E_1 are generally available from government records. Specifically, tour dates are available from military personnel records, and the quantity of herbicide sprayed is available for the period January 1965 through April 1970 from the "HERBS TAPES." These tapes are comprised of computerized data obtained from actual spray mission reports. This material provides the date, base of mission origin, amount and type of material sprayed (Herbicides Orange, Blue, or White) and location of the intended spray target. Estimates of the amount of herbicide sprayed prior to 1965 may be available from procurement records for Herbicides Purple, Pink, and Green, which were sprayed exclusively from Tan San Nhut Air Base from 1962 through 1964.

Animal data imply that TCDD is the most toxic component in the herbicides used in RVN. By using q_i , the amount of herbicide sprayed, one is using a variable that roughly correlates with TCDD exposure. However, it would be highly desirable to be able to analyze observed health effects in terms of specific TCDD exposure. The material sprayed from 1965-1970 had significantly lower

52

TCDD contamination then did those herbicides manufactured and purchased prior to 1962 and used from 1962 through 1964, but due to data limitations from a scarcity of Herbicide Purple, Pink, and Green samples, TCDD concentration profiles for those chemicals cannot be quantitatively determined. However, it may be feasible to develop estimates of the degree of contamination based upon the TCDD concentration from military and manufacturers' data.

As another approach to examining the effect of TCDD itself, one might consider stratifying the exposed cohort by date of assignment in Vietnam, expecting that those assigned earlier were more heavily exposed to TCDD. While it may well be true that earlier assignees were exposed to higher TCDD concentrations, it is unlikely that differences between "early" and "late" assignees, if they occur, can be reliably attributed to TCDD concentration changes, since several potentially confounding variables exist: (a) volunteerism among early assignees, (b) differing assignment patterns between early and late RANCH HANDers (TDY vs long term pattern) and (c) different RVN living conditions.

It is preferable to use an exposure index which is more closely tailored to the specific individual than the crude index discussed above. While T_i is subject specific, q_j is a value which refers to all individuals on the base during the period of time represented by T_i . A refined index for ground crew can be expressed as:

$$E_{i} = F_{i} X q_{i} X C X T_{i}$$

where,

「「「「「「」」」

1997 E

ž

- $F_i = Average flights per day served by the ith ground crew member.$
- q_i = Average quantity of herbicide dispensed by flights served by the i<u>th</u> ground crew member.
- C = Estimated TCDD concentration of the herbicides in use during the $i\frac{th}{t}$ subject's tour of duty.
- T_i = Time spent in TVN in days for the ith ground crew member.

The variable F_i can be estimated by dividing the number of RANCH HAND flights per day by the number of crew chiefs during the time period T_i . All other variables are estimated as with the crude index.

A refined index is also possible for aircrew members and is expressed as follows:

$$E_{i} = M_{i} \times D_{j} \times q_{i} \times C \times P_{i}$$

where,

- $M_1 = total$ number of missions flown by the ith air crew member.
- D_1 = average duration of missions flown by the ith air crew member.
- qi = average quantity of herbicide dispensed per flight served by the ith air crew member.
- C = estimated TCDD concentration of the herbicides in use.
- P_i = a crew position weighting factor.

As with the refined ground crew index, this refined aircrew index cannot be directly calculated in a strictly quantitative sense using available government records, since records to specifically link missions with particular individuals are not available to objectively determine M_i and D_i . However, reasonably accurate estimates of these parameters may be feasible using questionnaire data. Also air medal awards may allow an indirect estimate M_i .

The crew position parameter P_i must also rely upon estimations. While the specific crew duties of each subject are known, the differential exposure associated with the crew positions within the C-123 aircraft were not determined during RVN spray missions. The 355th TAS/Spray Branch, Rickenbacher AF OH is presently using the C-123 aircraft, configured with the A/A 45 C Internal Dispenser and attempts to assess P_i can be made. Air flow measurement and herbicide simulant deposition studies conducted by Meek are performed during the course of four C-123 flights. However, difficulties with the measurement equipment limit the validity of the value of the data in an exposure index. Further work along these lines could yield a more quantitative position weighting factor, P_i , for each individual.

Refined ground crew and air crew exposure indices can be used singly or in combination with the crude exposure index first presented; however, as with the crude index, confounding must be avoided when the refined indices are used in statistical analyses.

The exposure indices listed above are, of course, only applicable to the Ranch Hand cohort. As mentioned, a positive regression of disease incidence of prevalence with increasing exposure index will strongly support herbicide causation. We do not wish to minimize however the role of RANCH HAND versus control group disease incidence/prevalence differences as indicators of herbicide effect. A major component differentiating the RANCH HANDers from the controls is the increased residence of RANCH HANDers in the RVN itself. If within country time does not correlate with disease incidence, RANCH HANDev versus control disease incidence differences may be strongly related to herbicide. If in-country time is significant as a disease correlate, this in itself will be valuable information with regard to assessment of the RVM experience.

Special Statistical Considerations ٧1.

ようさ うらいせき まどう かい チロア素 医療事業学校 いい

いいいいない ちょうちょうちょうちょう

The previous discussion has outlined, the general statistical approach followed by this protocol, and has outlined planned analytical methods and inferential strategies for the mortality, questionnaire and physical examination study phases. This section provides an indepth consideration of some special statistical study aspects.

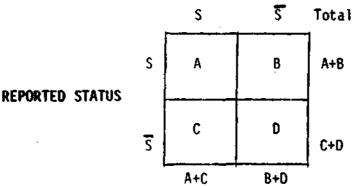
A. False Reporting/Misrepresentation

Since concern for compensation could unconsciously or consciously influence symptom reporting, and since press reporting itself can stimulate anxiety-based symptom formation, a discussion of false reporting is indi-cated. A data pattern indicating overreporting has already been discussed in Section V. The goal here is to understand the effect of misrepresentation on estimates of relative risk and the odds ratio. Let S stand for presence of a symptom, and \overline{S} denote its absence. This false reporting may be represented as in Figure 9.

Figure 9

FALSE REPORTING/MISREPRESENTATION

TRUE STATUS



The proportion of correctly classified positives is defined by A/(A+C) and is scalled the sensitivity of the classification scheme; the proportion of cor-Fectly classified negatives D/(B+D) is called the specificity.

When there is non-differential misrepresentation, that is, when the tensitivity and the specificity are the same among the exposed and nonexposed, the blas induced in the estimate of relative risk will be toward the null Value. The situation is summarized by Figure 10.